PAGE	TABLE	TITLE	TOTAL
1	1	A1 Gender Base: All respondents	1377
2	2	A2 Age Base: All respondents	1377
3	3	A3 Region Base: All respondents	1377
4	4	A5 Did you stay overnight at the private hospital for your treatment? Base: All respondents	1377
5	5	A6 How has/will your treatment be paid for? Base: All respondents	1377
6	6	A7 Thinking of the treatment/tests you have had so far in relation to your treatment, which of the following reflects your current situation? Base: All respondents paying for some/all of their treatment	575
7	7	A7 (ALL) Thinking of the treatment/tests you have had so far in relation to your treatment, which of the following reflects your current situation? Base: All respondents	1377
8	8	A8 Which of these things did you have privately for your treatment? Base: All respondents	1377
9	9	A9 Which of these tests did you undergo? Base: All respondents who had tests but did not have surgery or administration of medication/treatment requiring medically supervised recovery	60
11	10	B1 Why did you choose to have your treatment privately rather than on the NHS? Base: All respondents	1377
12	11	B2 Did you consider having your treatment done on the NHS? Base: All respondents	1377
13	12	C1 Did you see a private consultant to discuss your treatment before it was done? This could be at any time before, not specifically on the day it was done. Base: All respondents	1377
15	13	C2 (i) Who referred you for this private consultation? Base: All respondents who had seen a consultant	1341
17	14	C2 (ii) Thinking of the private hospital you visited, who referred you there? Base: All respondents who hadn't seen a consultant	36



PAGE	TABLE	TITLE	
19	15	C2 (ALL) Who referred you for this private consultation? (IF SAW A CONSULTANT) / Thinking of the private hospital you visited, who referred you there? (IF DIDN'T SEE A CONSULTANT) Base: All respondents	1377
20	16	C2a Which of these best describes your situation before you were referred by (HEALTHCARE PROFESSIONAL)? Base: All respondents who were referred by a (HEALTHCARE PROFESSIONAL) and who saw a consultant	1058
21	17	C2a (ALL) Which of these best describes your situation before you were referred by (healthcare professional)? Base: All respondents	1377
22	18	C3 How many named private consultants did you discuss with (healthcare professional) that referred you for private consultation in relation to your treatment? Select number, including any consultants you personally already had in mind. Base: All respondents who were referred by a healthcare professional and who saw a consultant	1058
23	19	C3 (ALL) How many named private consultants did you discuss with (healthcare professional) that referred you for private consultation in relation to your treatment? Select number, including any consultants you personally already had in mind. Base: All	1377
25	20	C4 (i) Did (the healthcare professional) discuss any of these things with you about the named private consultants you spoke about? Base: All respondents who discussed private consultants with the healthcare professional that referred them	750
27	21	C4 (ii) Did (the healthcare professional) discuss any of these things with you about the named private consultants you spoke about? Base: All respondents who were referred by a healthcare professional and who saw a consultant	1058
29	22	C4 (ALL) Did (the healthcare professional) discuss any of these things with you about the named private consultants you spoke about? Base: All	1377
30	23	C5 Did (the healthcare professional) make a recommendation of one of these private consultants over the others? Base: All respondents who discussed more than one private consultant with the healthcare professional	205
31	24	C5 (ALL) Did (the healthcare professional) make a recommendation of one of these private consultants over the others? Base: All	1377
33	25	C6 Once you had decided to go private, what were the most important reasons for choosing which private consultant to see? Base: All respondents who saw a consultant	1341
35	26	C6 (ALL) Once you had decided to go private, what were the most important reasons for choosing which private consultant to see? Base: All	1377
36	27	D1a (i) Which of these best describes your situation before you saw your (private consultant)? Base: All respondents who saw a consultant	1341



- 1				
	PAGE	TABLE	TITLE	TOTAL
	37	28	D1a (iii) Which of these best describes your situation before you saw your (private consultant)? (IF SAW A CONSULTANT)/ Which of these best describes your situation before you were referred by (a healthcare profesional)? (IF DIDN'T SEE A CONSULTANT BUT WERE REFERRED) Base: All respondents who were either referred to a hospital or who saw a consultant	1365
	38	29	D1a (ALL) Which of these best describes your situation before you saw your (private consultant)? (IF SAW A CONSULTANT)/ Which of these best describes your situation before you were referred by (a healthcare profesional)? (IF DIDN'T SEE A CONSULTANT BUT WERE REFERRED) Base: All	1377
	39	30	D1 (i) How many named private hospitals/private units at NHS hospitals did you discuss with (the consultant) in relation to your treatment? Select number, including any hospitals you personally already had in mind Base: All respondents who saw a consultant	1341
	40	31	D1 (i ALL) How many named private hospitals/private units at NHS hospitals did you discuss with (the consultant) in relation to your treatment? Select number, including any hospitals you personally already had in mind Base: All	1377
	41	32	D1 (ii ALL) How many named private hospitals/private units at NHS hospitals did you discuss with (the healthcare professional) in relation to your treatment? Select number, including any hospitals you personally already had in mind Base: All	1377
	42	33	D1 (iii) How many named private hospitals/private units at NHS hospitals did you discuss with (the consultant) in relation to your treatment? (IF SAW A CONSULTANT)/ How many named private hospitals/private units at NHS hospitals did you discuss with (the healthcare professional) that referred you for private healthcare in relation to your treatment? (IF DIDN'T SEE A CONSULTANT) Select number, including any hospitals you personally already had in mind Base: All respondents who were either referred to a hospital or who saw a consultant	1365
	43	34	D1 (iii ALL) How many named private hospitals/private units at NHS hospitals did you discuss with (the consultant) in relation to your treatment? (IF SAW A CONSULTANT)/ How many named private hospitals/private units at NHS hospitals did you discuss with (the healthcare professional) that referred you for private healthcare in relation to your treatment? (IF DIDN'T SEE A CONSULTANT) Select number, including any hospitals you personally already had in mind Base: All	1377
	45	35	D2 (i) Did (the consultant) discuss any of these things with you about the hospitals you spoke about/ hospital you attended? Base: All respondents who saw a consultant	1341
	47	36	D2 (i ALL) Did (the consultant) discuss any of these things with you about the hospitals you spoke about/ hospital you attended? Base: All	1377
	49	37	D2 (ii ALL) Did (the healthcare professional) discuss any of these things with you about the hospitals you spoke about/ hospital you attended? Base: All	1377



PAGE	TABLE	TITLE	TOTAL
51	38	D2 (iii) Did (the consultant) discuss any of these things with you about the hospitals you spoke about/ hospital you attended? (IF SAW A CONSULTANT)/ Did (the healthcare professional) discuss any of these things with you about the hospitals you spoke about/ hospital you attended (IF DIDN'T SEE A CONSULTANT) Base: All respondents who were either referred to a hospital or who saw a consultant	1365
53	39	D2 (iii ALL) Did (the consultant) discuss any of these things with you about the hospitals you spoke about/ hospital you attended? (IF SAW A CONSULTANT)/ Did (the healthcare professional) discuss any of these things with you about the hospitals you spoke about/ hospital you attended (IF DIDN'T SEE A CONSULTANT) Base: All	1377
54	40	D3 (i) Did (the consultant) recommend one of these hospitals over the others? Base: All respondents who saw a consultant and were offered a choice of hospitals	225
55	41	D3 (i ALL) Did (the consultant) recommend one of these hospitals over the others? Base: All	1377
56	42	D3 (ii ALL) Did (the healthcare professional) recommend one of these hospitals over the others? Base: All	1377
57	43	D3 (iii) Did (the consultant) recommend one of these hospitals over the others? (IF SAW A CONSULTANT) / Did (the healthcare professional) recommend one of these hospitals over the others? (IF DIDN'T SEE A CONSULTANT) Base: All respondents who were either referred to a hospital or who saw a consultant AND were offered a choice of hospitals	229
58	44	D3 (iii ALL) Did (the consultant) recommend one of these hospitals over the others? (IF SAW A CONSULTANT) / Did (the healthcare professional) recommend one of these hospitals over the others? (IF DIDN'T SEE A CONSULTANT) Base: All	1377
59	45	D4 (i) Were you actually treated at the private hospital/private unit in an NHS hospital recommended to you by (the consultant)? Base: All respondents who saw a consultant and were recommended one hospital from a choice	49
60	46	D4 (i ALL) Were you actually treated at the private hospital/private unit in an NHS hospital recommended to you by (the consultant)? Base: All	1377
61	48	D4 (ii ALL) Were you actually treated at the private hospital/private unit in an NHS hospital recommended to you by (the healthcare professional)? Base: All	1377
62	49	D4 (iii) Were you actually treated at the private hospital/private unit in an NHS hospital recommended to you by (the consultant?) (IF SAW A CONSULTANT)/ Were you actually treated at the private hospital/private unit in an NHS hospital recommended to you by (the healthcare professional?) (IF DIDN'T SEE A CONSULTANT) Base: All respondents who were either referred to a hospital or who saw a consultant AND were recommended one hospital from a choice	49
63	50	D4 (iii ALL) Were you actually treated at the private hospital/private unit in an NHS hospital recommended to you by (the consultant)? (IF SAW A CONSULTANT)/ Were you actually treated at the private hospital/private unit in an NHS hospital recommended to you by (the healthcare professional)? (IF DIDN'T SEE A CONSULTANT) Base: All	1377



PAGE	TABLE	TITLE	TOTAL
65	51	D5 Once you had decided to go private, what were the most important reasons for choosing which private hospital/private unit in an NHS hospital to attend? Base: All	1377
66	52	D6 Had the hospital you attended not been available (e.g. say it had closed down), which other hospital would you have used? Base: All	1377
67	53	D7 When choosing where/by whom to be treated privately, which was more important to you? Base: All	1377
68	54	E1a Thinking of the travel time (one-way journey from your home) How long dld it take for you to travel from your home to see (a consultant) for your first private consultation? Base: All respondents who saw a consultant	1341
69	55	E1b Thinking of the travel time (one-way journey from your home) How long dld it take for you to travel from your home to the hospital? Base: All	1377
70	56	E2a How far would you have been prepared to travel from your home to see a better private consultant Base: All respondents who saw a consultant	1341
71	57	E2b How far would you have been prepared to attend a better private hospital? Base: All	1377
72	58	E1/2a Whether would have been prepared to travel further to see consultant Base: All respondents who saw a consultant	1341
73	59	E1/2b Whether would have been prepared to travel further to hospital Base: All	1377
75	60	E3 Which, if any, of the following would have encouraged you to travel further for your treatment Base: All	1377
76	61	E4 Which of the following better describes your experience? Base: All respondents who discussed more than one hospital with their consultant/healthcare professional	229
77	62	E4 (ALL) Which of the following better describes your experience? Base: All	1377
79	63	F1 Where did you ask for or look up information before deciding on either the private consultant or hospital to have your treatment? Base: All	1377
81	64	F2 What types of information did you look up or find out? Base: All who asked for or looked up information before deciding on either the private consultant or hospital to have their treatment	1180



PAGE	TABLE	TITLE	TOTAL
83	65	F2 (ALL) What types of information did you look up or find out? Base: All	1377
84	66	F3 What types of information about private consultants or hospitals would you like to have had, but was not provided to you or you didn't manage to find? Base: All	1377
85	67	G1 Which one of the following types of private medical insurance were you covered by for your treatment?/ Though you pald/will pay entirely yourself for your treatment, did you have private medical insurance at that time? If yes, please specify which type you had. Base: All	1377
86	68	G1 (i) Which one of the following types of private medical insurance were you covered by for your treatment? Base: All respondents paying fully/partially via PMI	1247
87	69	G1 (ii) Though you paid/will pay entirely yourself for your treatment, did you have private medical insurance at that time? If yes, please specify which type you had. Base: All respondents paying entirely themselves	130
88	70	G2 (i) Which insurer provided your private medical insurance at the time? Base: All respondents with PMI	1252
89	71	G2 (ii) Which insurer provided your private medical insurance at the time? Base: All respondents with PMI paying fully/partially via PMI	1242
91	72	G2 (ALL) Which insurer provided your private medical insurance at the time? Base: All	1377
92	73	G3 You said that you paid/will pay for part of your treatment yourself. Why did you pay for part of it? Base: All respondents paying partially via PMI	445
93	74	G3 You said that you paid/will pay for part of your treatment yourself. Why did you pay for part of it? Base: All respondents with PMI	1252
94	75	G3 (ALL) You said that you paid/will pay for part of your treatment yourself. Why did you pay for part of it? Base: All	1377
95	76	G4 (ALL) You said that you paid/will pay for all of your treatment yourself. Which of these were reasons for you having to pay for all of it? Base: All	1377
96	77	G5 (i) You said you chose a private consultant whose fees were not fully covered by your insurance. Were you aware or made aware of any monetary restrictions in your policy regarding the consultant fees? Base: All respondents paying partially via PMI because they chose a consultant that was not fully covered	58

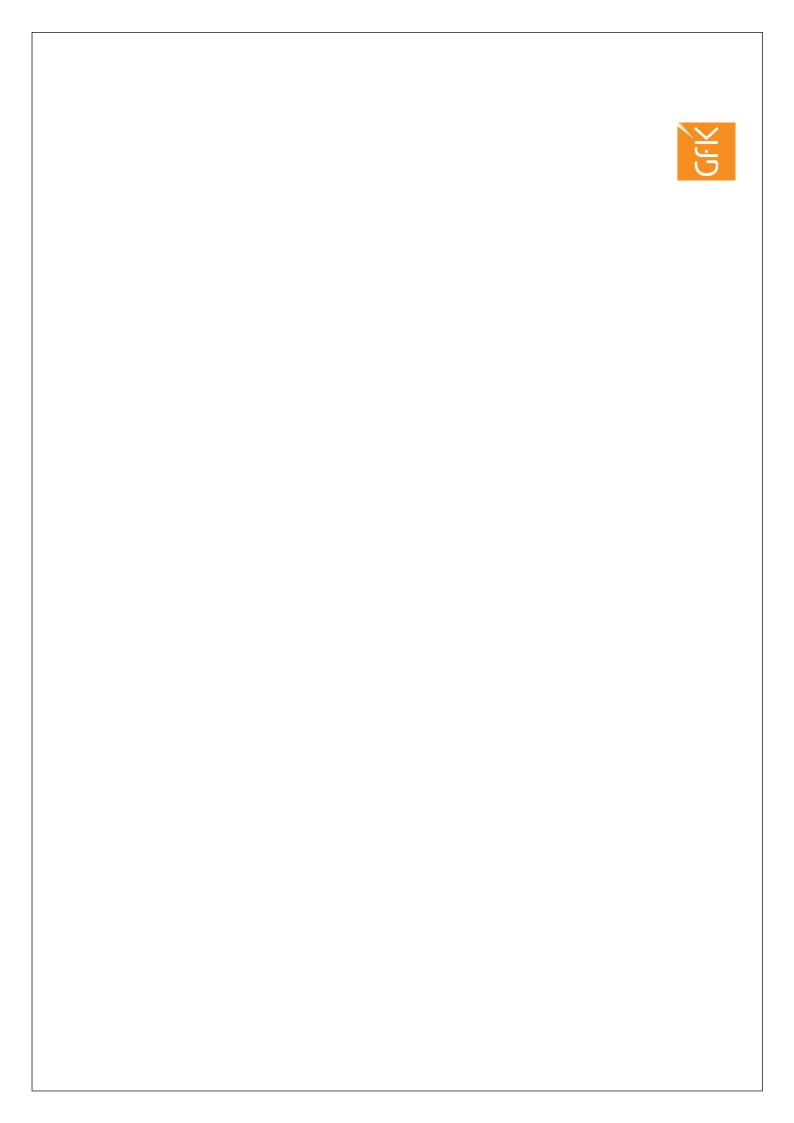


PAGE	TABLE	TITLE	TOTAL
97	78	G5 (ALL) You said you chose a private consultant whose fees were not fully covered by your insurance. Were you aware or made aware of any monetary restrictions in your policy regarding the consultant fees? Base: All	1377
98	79	G6 Who made you aware of any monetary restrictions in your policy regarding the consultant fees? Base: All respondents with PMI who chose a consultant that was not fully covered and were made aware of this before their treatment/tests	55
99	80	G6 (ALL) Who made you aware of any monetary restrictions in your policy regarding the consultant fees? Base: All	1377
100	81	G7 (i) Were there any private consultants that you wanted to see but couldn't because their fees were not fully covered by your policy? Base: All respondents with PMI paying fully/partially via PMI	1242
101	82	G7 (iii) Were there any private consultants that you wanted to see but couldn't because their fees were not fully covered by your policy? Base: All respondents with PMI	1252
102	83	G7 (ALL) Were there any private consultants that you wanted to see but couldn't because their fees were not fully covered by your policy? Base: All	1377
103	84	G8 You said that you paid/will pay for some/all of your treatment yourself. Did you get a quote for it before it was carried out? Base: All respondents paying partially via PMI or paying entirely themselves	575
104	85	G8 You said that you paid/will pay for some/all of your treatment yourself. Did you get a quote for it before it was carried out? Base: All respondents paying partially via PMI	445
105	86	G8 You said that you paid/will pay for some/all of your treatment yourself. Did you get a quote for it before it was carried out? Base: All respondents paying entirely themselves	130
106	87	G8 (ALL) You said that you paid/will pay for some/all of your treatment yourself. Did you get a quote for it before it was carried out? Base: All	1377
107	88	G9 How much did/will you pay yourself for your treatment in total, excluding what was paid by your insurance but including any excess or coinsurance you had to pay? Please also include VAT (if payable). Base: All respondents paying partially via PMI or paying entirely themselves	575
108	89	G9 How much did/will you pay yourself for your treatment in total, excluding what was paid by your insurance but including any excess or coinsurance you had to pay? Please also include VAT (if payable). Base: All respondents paying partially via PMI	445
109	90	G9 How much did/will you pay yourself for your treatment in total, excluding what was paid by your insurance but including any excess or coinsurance you had to pay? Please also include VAT (if payable). Base: All respondents paying entirely themselves	130



PAGE	TABLE	TITLE	TOTAL
110	91	G9 (ALL) How much did/will you pay yourself for your treatment in total, excluding what was paid by your insurance but including any excess or coinsurance you had to pay? Please also include VAT (if payable). Base: All	1377
111	92	H1 When you said that none of the choices offered was acceptable to you, which of these would you have been more likely to do? Base: All respondents selecting a 'None' option during the conjoint exercise	1030
112	93	H1 (ALL) When you said that none of the choices offered was acceptable to you, which of these would you have been more likely to do? Base: All	1377
113	94	I1How much was/is the condition for which you had your treatment affecting your ability to lead a full life? Base: All	1377
114	95	I2 How would you describe the severity of the health problem for which you were at the hospital? Base: All	1377
115	96	13 Working status Base: All	1377
116	97	14 Social grade Base: All	1377





Fieldwork conducted 16th November - 16th December 2012

Table 1

Page 1 7 Feb 2013

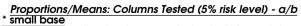
A1 Gender

Base: All respondents

Unweighted Base Weighted Base Effective Base Female

Male

Hospita which re-	
Private	PPU
(a)	(b)
1288	89
1288	89*
1009	89
622 48%	45 51%
666 52%	44 49%



Significance testing has been carried out within each break.



Fieldwork conducted 16th November - 16th December 2012

Table 2

Page 2 7 Feb 2013

A2 Age

Base: All respondents

Unweighted Base
Weighted Base
Effective Base
18-24
25-34
35-44
45-54
55-64
65-74
75+
Mean

Hospital from which recruited				
Private	William recidiled	PPU		
(a)		(b)		
	1288		89	
	1288		89*	
	1009		89	
	13 <i>1</i> %		-	
	58 <i>5</i> %		4 4%	
	190 <i>15</i> %		12 <i>13</i> %	
	362 28%		24 27%	
	326 25%		30 <i>34</i> %	
	268 21%		13 <i>15</i> %	
	72 6%		6 7%	
	55.2		54.9	



Fieldwork conducted 16th November - 16th December 2012

Table 3


Page 3 7 Feb 2013

A3 Region

Base: All respondents

Unweighted Base
Weighted Base
Effective Base
North East
North West
Yorkshire and Humberside
West Midlands
East Midlands
Eastern
South West
South East
London
Scotland
Wales
Northern Ireland
My normal place of residence is outside of the UK

Hospital from	
which recruited	
Private (a)	PPU (b)
1288	89
1288	89*
1009	89
31 2%	-
92 7%	27 <i>30%</i> a
45 3%	1 1%
120 9%	4 4%
125 10% b	2 2%
53 4%	-
155 <i>12%</i> b	2 2%
398 31%	34 38%
170 13%	17 19%
63 5% b	-
35 3%	2 2%
1	-
-	-



Significance testing has been carried out within each break.

Each cell on the crossbreaks is labelled with a letter so that significant differences between cells can be identified.



Fieldwork conducted 16th November - 16th December 2012

Table 4

Page 4 7 Feb 2013

A5 Did you stay overnight at the private hospital for your treatment? **Base: All respondents**

Unweighted Base Weighted Base Effective Base Yes No

Hospital from which recruited		
Private PPU (a) (b)		
1288	(5)	89
1288		89*
1009		89
641 50%		41 <i>4</i> 6%
647 50%		48 <i>54</i> %



Fieldwork conducted 16th November - 16th December 2012

Table 5

Page 5 7 Feb 2013

A6 How has/will your treatment be paid for? Base: All respondents

Unweighted Base

Weighted Base

Effective Base

Through a health cash plan

In full by my private medical insurance

My private medical insurance paid/will pay for some of it and I paid/will pay the rest (includes excess payments or coinsurance)

I paid/will pay for it directly myself without the use of a cash plan or private medical insurance

NET: Any PMI

Hospital from which recruited		
Private	PPU	
(a)	(b)	
1288	89	
1288	89*	
1009	89	
2	1	%
673 52%	65 739 a	%
374 29%	19 219	%
241 19% b	5 69	%
1047 81%	84 <i>94</i> 9 a	%



Fieldwork conducted 16th November - 16th December 2012

Table 6

Page 6 7 Feb 2013

A7 Thinking of the treatment/tests you have had so far in relation to your treatment, which of the following reflects your current situation?

Base: All respondents paying for some/all of their treatment

Unweighted Base
Weighted Base
Effective Base
I know how much my treatment/tests cost and I have paid for it in full
I know how much my treatment/tests cost and I have already paid for some of it
I know how much my treatment/tests cost but I have not paid for it yet $% \left\{ 1,2,\ldots ,2\right\}$
I do not yet know how much my treatment/tests cost
Don't know
NET: Know how much treatment/tests cost
NET: Already paid for some/all
NET: Not yet paid

Hospital from which recruited Private (a)	
	551
	615
	408
	315 <i>51%</i>
	138 22%
	28 5%
	117 <i>19</i> %
	17 3%
	481 78%
	453 <i>74</i> %
	145 24%



Fieldwork conducted 16th November - 16th December 2012

Table 7

Page 7 7 Feb 2013

A7 (ALL) Thinking of the treatment/tests you have had so far in relation to your treatment, which of the following reflects your current situation? **Base: All respondents**

Unweighted Base
Weighted Base
Effective Base
I know how much my treatment/tests cost and I have paid for it in full
I know how much my treatment/tests cost and I have already paid for some of it
I know how much my treatment/tests cost but I have not paid for it yet
I do not yet know how much my treatment/tests cost
Don't know
PMI paid in full
NET: Know how much treatment/tests cost
NET: Already paid for some/all
NET: Not yet paid

Hospital from which recruited		
(a)	(b)	
1288	89	
1288	89*	
1009	89	
315 <i>24</i> % b	9 10%	
138 11%	5 6%	
28 2%	3 3%	
117 <i>9</i> %	6 7%	
17 1%	1 1%	
673 52%	65 <i>73%</i> a	
481 <i>37</i> % b	17 19%	
453 <i>35</i> % b	14 16%	
145 11%	9 10%	



Fieldwork conducted 16th November - 16th December 2012

Table 8

Page 8 7 Feb 2013

A8 Which of these things did you have privately for your treatment? Base: All respondents

Unweighted Base

Weighted Base

Effective Base

Surgery or any procedure under a general or local anaesthetic

Administration of medication or treatment which required a period of medically supervised recovery (e.g. for chemotherapy, radiotherapy)

Tests

None of these

Don't know

Hospital from which recruited		
Private	PPU	
(a)	(b)	
1288	89	
1288	89*	
1009	89	
1188 <i>92</i> % b	73 <i>82</i> %	
164 13%	37 <i>42</i> % a	
545 42%	49 55% a	
3	1	
-		



* small base

Significance testing has been carried out within each break.



Fieldwork conducted 16th November - 16th December 2012

A9 Which of these tests did you undergo?

Table 9

Page 9 7 Feb 2013

Base: All respondents who had tests but did not have surgery or administration of medication/treatment requiring medically supervised recovery

Unweighted Base	
Weighted Base	
Effective Base	
Analysis of body fluids - e.g. blood test, urine test	
Measurement of body function - e.g. heart activity ECG, brain activity EEG	
Imaging test - e.g. x-ray, ultrasound, radioisotope scan, CT scan, MRI scan, PET scan, angiograph	
Endoscopic test - e.g. using a camera or viewing tube to see inside the body	
Biopsy - tissue samples removed and examined	
Genetic testing	
Other (specify)	
None of these	
Don't know	

Hospital from which recruited	
Private	
(a)	
	58
	57*
	50
	19 <i>33</i> %
	7 12%
	22 39%
	44 76%
	18 <i>31</i> %
	-
	6 10%
	-
	-



Fieldwork conducted 16th November - 16th December 2012

Table 10

Page 10 7 Feb 2013

B1 Why did you choose to have your treatment privately rather than on the NHS? Base: All respondents

Unweighted Base Weighted Base Effective Base Better clinical expertise of private consultants Ability to choose a specific private consultant Ability to spend more time with the private consultant Better clinical outcomes at private hospitals/ private units at NHS hospitals (e.g. lower infection rates, higher recovery rates) Better medical facilities (e.g. specialist medical equipment) Better quality of care (e.g. care by nurses) Better aftercare in follow-up visits Better comfort and quality of accommodation (e.g. characteristics of overnight rooms, waiting rooms) Better reputation of private healthcare Reduced waiting times Availability of appointment times

More convenient geographic location

Hospital from which recruited	
Private Which recruited	PPU
(a)	(b)
1288	89
1288	89*
1009	89
222	19
17%	21%
506	32
39%	36%
294 23%	29 33% a
320	21
25%	<i>24</i> %
206	18
16%	20%
491	34
38%	38%
323	26
25%	<i>2</i> 9%
654	50
51%	<i>56</i> %
290	21
22%	<i>24</i> %
979	66
76%	74%
665	41
52%	46%
170	10
13%	11%



* small base

Significance testing has been carried out within each break.



Fieldwork conducted 16th November - 16th December 2012

Table 10

Page 11 7 Feb 2013

B1 Why did you choose to have your treatment privately rather than on the NHS? Base: All respondents

Weighted Base
Effective Base
Because I have private medical insurance

The tests/treatment I needed were not available under the NHS
To access the expertise of private hospitals/private consultants based in London
Recommendation from my GP
Recommendation from friends/family
Poor reputation / experience of NHS (eg misdiagnosis / no diagnosis)

Recommendation from other health care professional (eg consultant, physio)
Other (please specify)

Don't know/can't remember

NET: Any reason relating to private consultants

NET: Any reason relating to private hospitals/PPUs

NET: Any recommendation

Hospital fi		
which recruited		
Private	PPU	
(a)	(b)	
1288	89*	
1009	89	
944 73%	74 83% a	
56 <i>4</i> %	4 4%	
90 7%	9 10%	
155 <i>12</i> %	11 <i>12</i> %	
75 <i>6</i> %	3 3%	
5	2 2% a	
6 1%	-	
29 <i>2</i> %	1 1%	
-	-	
650 <i>50</i> %	49 55%	
752 58%	59 66%	
219 17%	13 <i>15</i> %	



* small base

Significance testing has been carried out within each break.



Fieldwork conducted 16th November - 16th December 2012

Table 11

Page 12 7 Feb 2013

B2 Did you consider having your treatment done on the NHS? Base: All respondents

Unweighted Base Weighted Base Effective Base Yes

No

Don't know/can't remember

Hospital from		
which recruited		
Private	PPU	
(a)	(b)	
1288	89	
1288	89*	
1009	89	
364 28%	23 26%	
914 71%	65 <i>73</i> %	
10 1%	1 <i>1</i> %	



* small base

Significance testing has been carried out within each break.



Fieldwork conducted 16th November - 16th December 2012

Table 12

Page 13 7 Feb 2013

C1 Did you see a private consultant to discuss your treatment before it was done? This could be at any time before, not specifically on the day it was done.

Base: All respondents

Unweighted Base
Weighted Base
Effective Base
Yes

No

Don't know/Can't remember

Hospito	ıl from	
which recruited		
Private	PPU	
(a)	(b)	
1288	89	
1288	89*	
1009	89	
1258 <i>98</i> % b	83 93%	
28 <i>2</i> %	6 7% a	
2		



Fieldwork conducted 16th November - 16th December 2012

Table 13

Page 14 7 Feb 2013

C2 (i) Who referred you for this private consultation?

Base: All respondents who had seen a consultant

Unweighted Base
Weighted Base
Effective Base
A GP

Another private consultant

An NHS consultant

I was not referred, I visited him/her/the hospital without a referral
On-going treatment
PMI organised referral

Friend / Family recommendation
Previous treatment with consultant

Other health care professional recommendation (physio / optician / dentist etc)
Previously seen consultant at NHS hospital

Other (specify)

Don't know/can't remember

Hospital from		
which recruited		
Private	PPU	
(a)	(b)	
1258		83
1258		83*
984		83
761 60% b		34 41%
156 <i>12</i> %		27 33% a
37 3%		6 7% a
145 <i>12</i> %		6 7%
10 7%		-
20 2%		3 4%
6		-
19 2%		1 1%
40 3%		1 1%
9 1%		1 1%
50 4%		2 2% 2 2%
5		2 2% a



* small base

Significance testing has been carried out within each break.



Fieldwork conducted 16th November - 16th December 2012

Table 13

Page 15 7 Feb 2013

C2 (i) Who referred you for this private consultation?

Base: All respondents who had seen a consultant

Weighted Base

Effective Base

NET: Referred by GP/other private consultant/NHS

Hospital from		
which recruited		
Private	PPU	
(a)	(b)	
1258	83	*
984	83	3
954 76%	6) 8	7 31%



* small base

Significance testing has been carried out within each break.



Fieldwork conducted 16th November - 16th December 2012

Table 14

Page 16 7 Feb 2013

C2 (ii) Thinking of the private hospital you visited, who referred you there? Base: All respondents who hadn't seen a consultant

Unweighted Base
Weighted Base
Effective Base
A GP
Another private consultant
An NHS consultant
I was not referred, I visited him/her/the hospital without a referral
On-going treatment
PMI organised referral
Friend / Family recommendation
Previous treatment with consultant
Other health care professional recommendation (physio / optician / dentist etc)
Previously seen consultant at NHS hospital
Other (specify)
Don't know/can't remember

Hospital from	
which recruited	
Private	
(a)	
	30
	30**
	25
	11 <i>38</i> %
	-
	12 39% 6 22%
	6 22%
	-
	-
	-
	-
	1 <i>2</i> %
	-
	-
	-
	-
	-



Fieldwork conducted 16th November - 16th December 2012

C2 (ii) Thinking of the private hospital you visited, who referred you there?

Base: All respondents who hadn't seen a consultant

Hospital from which recruited Private (a)	
(d)	
	30**
	25
	23 <i>77</i> %

NET: Referred by GP/other private consultant/NHS

Table 14

Weighted Base Effective Base



Page 17 7 Feb 2013

Fieldwork conducted 16th November - 16th December 2012

Table 15

Page 18 7 Feb 2013

C2 (ALL) Who referred you for this private consultation? (IF SAW A CONSULTANT) / Thinking of the private hospital you visited, who referred you there? (IF DIDN'T SEE A CONSULTANT) **Base: All respondents**

Unweighted Base
Weighted Base
Effective Base
A GP
Another private consultant
An NHS consultant
I was not referred, I visited him/her/the hospital without a referral
On-going treatment
PMI organised referral
Friend / Family recommendation
Previous treatment with consultant
Other health care professional recommendation (physio / optician / dentist etc)
Previously seen consultant at NHS hospital
Other (specify)
Don't know/can't remember

Hospital from which recruited	
Private	PPU
(a)	(b)
1288	89
1288	89*
1009	89
772 60% b	36 40%
156 12%	27 30% a
49 4%	6 7%
152 12%	7 8%
10 1%	
20 2%	3 3%
6 *	
20 2%	1 1%
40 3%	2 2%
9 1%	2 2%
50 4%	3 3%
5	2 2% a



Fieldwork conducted 16th November - 16th December 2012

Table 15

Page 19 7 Feb 2013

C2 (ALL) Who referred you for this private consultation? (IF SAW A CONSULTANT) / Thinking of the private hospital you visited, who referred you there? (IF DIDN'T SEE A CONSULTANT) Base: All respondents

Weighted Base

Effective Base

NET: Referred by GP/other private consultant/NHS

NET: SAW A CONSULTANT - Referred by GP/other private consultant/NHS consultant

NET: DID NOT SEE A CONSULTANT - Referred by GP/ other private consultant/NHS consultant

Hospital from which recruited		
Private	PPU	
(a)	(b)	
1288		89*
1009		89
977 76%		69 78%
954 <i>74</i> %		67 <i>75</i> %
23 2%		2 2%



Fieldwork conducted 16th November - 16th December 2012

Table 16

Page 20 7 Feb 2013

C2a Which of these best describes your situation before you were referred by (HEALTHCARE PROFESSIONAL)? Base: All respondents who were referred by a (HEALTHCARE PROFESSIONAL) and who saw a consultant

Unweighted Base
Weighted Base
Effective Base
I already knew which consultant(s) I wanted to see
I had a good idea of which consultant(s) I wanted to see but was open to considering other options
I didn't know which consultant I wanted to see

NET: Already knew/had a good idea

Hospital from		
	ch recruited	
Private	PPU	
(a)	(b)	
991	67	
954	67*	
781	67	
270 2) 16 8% 24%	
107	5 1% 7%	
	9% 69%	
10) - 1% -	
378	3 0% 21 31%	



Fieldwork conducted 16th November - 16th December 2012

Table 17


Page 21 7 Feb 2013

C2a (ALL) Which of these best describes your situation before you were referred by (healthcare professional)? **Base: All respondents**

Unweighted Base Weighted Base Effective Base I already knew which consultant(s) I wanted to see I had a good idea of which consultant(s) I wanted to see but was open to considering other options I didn't know which consultant I wanted to see Don't know Saw a consultant but not referred Did not see a consultant

NET: Already knew/had a good idea

Hospital from			
	which re		
Private		PPU	
(a)		(b)	
	1288		89
	1288		89*
	1009		89
	270 21%		16 18%
	107 8%		5 6%
	567 <i>4</i> 4%		46 52%
	10 1%		-
	304 <i>24</i> %		16 18%
	30 <i>2</i> %		6 7% a
	378 <i>2</i> 9%		21 <i>24</i> %





* small base

Significance testing has been carried out within each break.



Fieldwork conducted 16th November - 16th December 2012

Table 18

Page 22 7 Feb 2013

C3 How many named private consultants did you discuss with (healthcare professional) that referred you for private consultation in relation to your treatment? Select number, including any consultants you personally already had in mind.

Base: All respondents who were referred by a healthcare professional and who saw a consultant

Unweighted Base	
Weighted Base Effective Base	
1 (1)	
2 (2)	
3 (3)	
4 (4)	
5 or more (5)	
None (0)	
Don't know/can't remember	
NET: 2 or more	
Mean	
Standard Deviation	
Standard Error	

Hospital	from
which rec	
Private	PPU
(a)	(b)
991	67
954	67*
781	67
484 51%	32 48%
123 13%	10 <i>15</i> %
44 5%	1 1%
10 1%	1 1%
4	-
276 29%	22 33%
14 1%	1 1%
181 <i>19</i> %	12 18%
0.98	0.89
0.88	0.83
0.031	0.101



Fieldwork conducted 16th November - 16th December 2012

Table 19

Page 23 7 Feb 2013

C3 (ALL) How many named private consultants did you discuss with (healthcare professional) that referred you for private consultation in relation to your treatment? Select number, including any consultants you personally already had in mind.

Base: All

Unweighted Base
Weighted Base
Effective Base
1 (1)
2 (2)
3 (3)
4 (4)
5 or more (5)
None (0)
Don'tknow/can't remember
Saw a consultant but not referred
Did not see a consultant
NET: 2 or more
Mean
Standard Deviation
Standard Error

Hospital from which recruited		
Private	PPU	
(a)	(b)	
1288	89	
1288	89*	
1009	89	
484 38%	32 36%	
123 10%	10 11%	
44 3%	1 1%	
10 1%	1 1%	
4	-	
276 21%	22 25%	
14 1%	1 1%	
304 24%	16 18%	
30 2%	6 7% a	
181 <i>14</i> %	12 13%	
0.98	0.89	
0.88	0.83	
0.028	0.087	



Fieldwork conducted 16th November - 16th December 2012

Table 20

Page 24 7 Feb 2013

C4 (i) Did (the healthcare professional) discuss any of these things with you about the named private consultants you spoke about?

Base: All respondents who discussed private consultants with the healthcare professional that referred them

Unweighted Base
Weighted Base
Effective Base
Reputation
Clinical expertise
Waiting times for appointments
Appointment times offered
Geographic location
Fees
Whether your private medical insurance would cover their fees (partially or fully)
Private hospitals or private units of NHS hospitals where he/she works
Private hospitals or private units of NHS hospitals where he/she works Feedback from patients they had referred in the past
hospitals where he/she works Feedback from patients they had referred in the
hospitals where he/she works Feedback from patients they had referred in the past Recommended by GP / Consultant / other HCP / Family
hospitals where he/she works Feedback from patients they had referred in the past Recommended by GP / Consultant/ other HCP / Family / Friend

Hospital from	
which recruited	
Private	PPU
(a)	(b)
705	45
679	45*
561	45
266	16
39%	<i>36</i> %
247	20
36%	<i>44</i> %
127	7
19%	16%
44	3
6%	7%
118	12
<i>17</i> %	27%
25	1
<i>4</i> %	2%
107	3
16%	7%
92	9
14%	20%
46	3
7%	<i>7</i> %
2	-
8	1
1%	2%
14	2
2%	4%
210	10
31%	<i>22</i> %



Proportions/Means: Columns Tested (5% risk level) - a/b

^{*} small base

Significance testing has been carried out within each break.

Fieldwork conducted 16th November - 16th December 2012

Table 20

Page 25 7 Feb 2013

C4 (i) Did (the healthcare professional) discuss any of these things with you about the named private consultants you spoke about? Base: All respondents who discussed private consultants with the healthcare professional that referred them

Hospital from			
which recruited			
Private	PPU		
(a)	(b)		
679	45*		
561	45		
22 3%	3 7%		

Weighted Base Effective Base

Don't know/can't remember



Fieldwork conducted 16th November - 16th December 2012

Table 21

Page 26 7 Feb 2013

C4 (ii) Did (the healthcare professional) discuss any of these things with you about the named private consultants you spoke about? Base: All respondents who were referred by a healthcare professional and who saw a consultant

Unweighted Base Weighted Base Effective Base Reputation Clinical expertise Waiting times for appointments Appointment times offered Geographic location Whether your private medical insurance would cover their fees (partially or fully) Private hospitals or private units of NHS hospitals where he/she works Feedback from patients they had referred in the Recommended by GP / Consultant/ other HCP / Family / Friend Previous knowledge of consultant Other (specify) None of these things were discussed/no consultants

Hospital from	
which recruited	
Private	PPU (b)
(a)	(b)
991	67
954	67*
781	67
266	16
28%	24%
247	20
26%	<i>30</i> %
127	7
13%	10%
44	3
5%	4%
118	12
<i>12</i> %	<i>18%</i>
25	l
3%	1%
107	3
11%	4%
92	9
10%	13%
46	3
5%	4%
2	Ē
8	1
1%	1%
14	2
2%	3%
485	32
51%	48%

* small base

Significance testing has been carried out within each break.



Proportions/Means: Columns Tested (5% risk level) - a/b

Fieldwork conducted 16th November - 16th December 2012

Table 21

Page 27 7 Feb 2013

C4 (ii) Did (the healthcare professional) discuss any of these things with you about the named private consultants you spoke about? Base: All respondents who were referred by a healthcare professional and who saw a consultant

Hospital from		
which recruited		
Private	PPU	
(a)	(b)	
954	67*	
781	67	
22	3 4%	

Weighted Base Effective Base

Don't know/can't remember



Fieldwork conducted 16th November - 16th December 2012

Table 22

Page 28 7 Feb 2013

C4 (ALL) Did (the healthcare professional) discuss any of these things with you about the named private consultants you spoke about? Base: All

Unweighted Base Weighted Base Effective Base Reputation Clinical expertise Waiting times for appointments Appointment times offered Geographic location Whether your private medical insurance would cover their fees (partially or fully) Private hospitals or private units of NHS hospitals where he/she works Feedback from patients they had referred in the Recommended by GP / Consultant/ other HCP / Family / Friend Previous knowledge of consultant Other (specify) None of these things were discussed/no consultants

Hospital	
which rec	
Private	PPU
(a)	(b)
1288	89
1288	89*
1009	89
266 21%	16 18%
247 19%	20 22%
127 10%	7 8%
44 3%	3 3%
118	12 13%
25 2%	1 1%
107 8%	3 3%
92 7%	9 10%
46 4%	3 3%
2	:
8 1%	1 1%
14	2 2%
485 38%	32 36%

* small base

Significance testing has been carried out within each break.



Proportions/Means: Columns Tested (5% risk level) - a/b

Fieldwork conducted 16th November - 16th December 2012

Table 22

Page 29 7 Feb 2013

C4 (ALL) Did (the healthcare professional) discuss any of these things with you about the named private consultants you spoke about?

Base: All

Weighted Base
Effective Base
Don't know/can't remember
Saw a consultant but not referred

Did not see a consultant

Hospita	l from
which re	cruited
Private	PPU
(a)	(b)
1288	89*
1009	89
22 2%	3 3%
304 24%	16 <i>18</i> %
30 2%	6 7% a



Fieldwork conducted 16th November - 16th December 2012

Table 23

Page 30 7 Feb 2013

C5 Did (the healthcare professional) make a recommendation of one of these private consultants over the others? Base: All respondents who discussed more than one private consultant with the healthcare professional

Unweighted Base		
Weighted Base		
Effective Base		
Yes		
No		
Don't know/can't remember		

Hospital from which recruited Private (a)	
	193
	181
	153
	62 <i>35</i> %
	110 <i>61%</i>
	8 <i>5</i> %



Fieldwork conducted 16th November - 16th December 2012

Table 24

Page 31 7 Feb 2013

C5 (ALL) Did (the healthcare professional) make a recommendation of one of these private consultants over the others?

Base: All

Unweighted Base

Weighted Base

Effective Base

Yes

No

Don't know/can't remember

Didn't discuss any/only discussed one private consultant with the healthcare professional/don't know how many discussed

Saw a consultant but not referred

Did not see a consultant

Hospita	I from		
Hospital from which recruited			
Private	PPU		
(a)	(b)		
1288	89		
1288	89*		
1009	89		
62 5%	4 4%		
110 <i>9</i> %	7 8%		
8 1%	1 1%		
774 60%	55 <i>62</i> %		
304 24%	16 <i>18</i> %		
30 2%	6 7% a		



* small base

Significance testing has been carried out within each break.



Fieldwork conducted 16th November - 16th December 2012

Table 25

Page 32 7 Feb 2013

C6 Once you had decided to go private, what were the most important reasons for choosing which private consultant to see? Base: All respondents who saw a consultant

Unweighted Base	
Weighted Base	
Effective Base	
Healthcare professional's recommendation	
Your private medical insurer's recommendation	
Your friends'/family's recommendation	
rodi menda /ramily a recommendation	
Your previous experience with this private consultant	
Reputation	
Clinical expertise	
Waiting times for appointments	
Appointment times offered	
Geographic location	
Fees	
1000	
Whether your private medical insurance would cover their fees (partially or fully)	
Private hospitals or private units of NHS hospitals where he/she works	
Feedback from their other patients	

Hospital from	
which recruited	
Private	PPU
(a)	(b)
1258	83
1258	83*
984	83
399 <i>32</i> %	40 <i>48%</i> a
152	10
12%	<i>12</i> %
128	5
10%	6%
283	20
22%	<i>24</i> %
459	31
36%	<i>37</i> %
480	37
38%	45%
406	27
32%	33%
276	18
22%	<i>22</i> %
321	25
25%	<i>30</i> %
22 2%	
359	28
29%	34%
183	16
<i>15</i> %	19%
86	3
7%	4%

Significance testing has been carried out within each break.



 $[\]frac{\textit{Proportions/Means: Columns Tested (5\% risk level) - a/b}}{\text{* small base}}$

Fieldwork conducted 16th November - 16th December 2012

Table 25

Page 33 7 Feb 2013

C6 Once you had decided to go private, what were the most important reasons for choosing which private consultant to see? Base: All respondents who saw a consultant

Weighted Base

Effective Base

Recommended by other professional -Physiotherapist, Optician etc

Other (specify)

None of these

Don't know/can't remember

Net: Any recommendation

Hospital which red	
Private	PPU
(a)	(b)
1258	83*
984	83
11 1%	1 1%
31 2%	1
23 2%	4 5%
3	-
623 50%	52 63% a



Fieldwork conducted 16th November - 16th December 2012

Table 26

Page 34 7 Feb 2013

C6 (ALL) Once you had decided to go private, what were the most important reasons for choosing which private consultant to see?

Base: All

Unweighted Base Weighted Base Effective Base Healthcare professional's recommendation Your private medical insurer's recommendation Your friends'/family's recommendation Your previous experience with this private Reputation Clinical expertise Waiting times for appointments Appointment times offered Geographic location Fees Whether your private medical insurance would cover their fees (partially or fully) Private hospitals or private units of NHS hospitals where he/she works Feedback from their other patients

Hospital fr	rom
which recru	
Private	PPU
(a)	(b)
1288	89
1288	89*
1009	89
399 31%	40 <i>45</i> % a
152	10
12%	11%
128	5
10%	<i>6</i> %
283	20
22%	22%
459	31
36%	35%
480	37
37%	42%
406	27
32%	30%
276	18
21%	20%
321	25
25%	28%
22	-
2%	-
359	28
28%	31%
183	16
14%	<i>18</i> %
86	3
7%	3%

Significance testing has been carried out within each break.



Proportions/Means: Columns Tested (5% risk level) - a/b

^{*} small base

Fieldwork conducted 16th November - 16th December 2012

Table 26

Page 35 7 Feb 2013

C6 (ALL) Once you had decided to go private, what were the most important reasons for choosing which private consultant to see?

Base: All

Weighted Base

Effective Base

Recommended by other professional -Physiotherapist, Optician etc

Other (specify)

None of these

Don't know/can't remember

Did not see a consultant

Net: Any recommendation

Hospital which red	ruited
Private	PPU
(a)	(b)
1288	89*
1009	89
11 1%	1 1%
31 2%	1 1%
23 <i>2</i> %	4 4%
3	-
30 2%	6 7% a
623 48%	52 58%



Fieldwork conducted 16th November - 16th December 2012

Table 27

Page 36 7 Feb 2013

D1a (i) Which of these best describes your situation before you saw your (private consultant)? Base: All respondents who saw a consultant

Unweighted Base
Weighted Base
Effective Base
I already knew which private hospital(s)/private
unit(s) at NHS hospital(s) I wanted to attend
I had a good idea of which hospital(s) I wanted to
attend but was open to considering other options
I didn't know which hospital I wanted to attend
Don't know
NET: Already knew/had a good idea

	Hospital from		
	which recruited		
Private		PPU	
(a)		(b)	
	1258		83
	1258		83*
	984		83
	725 <i>58</i> % b		31 <i>37</i> %
	279 22%		27 33% a
	242 19%		25 <i>30</i> % a
	12 1%		-
	1004 <i>80</i> % b		58 <i>70%</i>



Proportions/Means: Columns Tested (5% risk level) - a/b

^{*} small base

Significance testing has been carried out within each break.

Fieldwork conducted 16th November - 16th December 2012

Table 28

Page 37 7 Feb 2013

D1a (iii) Which of these best describes your situation before you saw your (private consultant)? (IF SAW A CONSULTANT)/
Which of these best describes your situation before you were referred by (a healthcare profesional)? (IF DIDN'T SEE A CONSULTANT BUT WERE REFERRED)

Base: All respondents who were either referred to a hospital or who saw a consultant

Unweighted Base
Weighted Base
Effective Base
l already knew which private hospital(s)/private unit(s) at NHS hospital(s) I wanted to attend
I had a good idea of which hospital(s) I wanted to attend but was open to considering other options
I didn't know which hospital I wanted to attend
Don't know
NET: Already knew/had a good idea

Hospital from		
which recruited		
Private	PPU	
(a)	(b)	
1280	85	
1281	85*	
1002	85	
735 <i>57</i> % b	31 36%	
284 <i>22</i> %	28 <i>33</i> % a	
250 <i>20</i> %	26 31% a	
12 1%	-	
1018 <i>79</i> % b	59 69%	



Fieldwork conducted 16th November - 16th December 2012

Table 29

Page 38 7 Feb 2013

D1a (ALL) Which of these best describes your situation before you saw your (private consultant)? (IF SAW A CONSULTANT)/
Which of these best describes your situation before you were referred by (a healthcare profesional)? (IF DIDN'T SEE A CONSULTANT BUT WERE REFERRED)

Base: All

Unweighted Base
Weighted Base
Effective Base
I already knew which private hospital(s)/private unit(s) at NHS hospital(s) I wanted to attend
I had a good idea of which hospital(s) I wanted to attend but was open to considering other options
I didn't know which hospital I wanted to attend
Don't know
Did not see a consultant and not referred to a hospital

Hospital from which recruited		
(a)	(b)	
1288	89	
1288	89*	
1009	89	
735 <i>57%</i> b	31 35%	
284 <i>22</i> %	28 31% a	
250 19%	26 29% a	
12 19	- -	
7 19	4 4% a	
1018 <i>79</i> % b	59 66%	



Fieldwork conducted 16th November - 16th December 2012

Table 30

Page 39 7 Feb 2013

D1 (i) How many named private hospitals/private units at NHS hospitals did you discuss with (the consultant) in relation to your treatment? Select number, including any hospitals you personally already had in mind

Base: All respondents who saw a consultant

Unweighted Base
Weighted Base
Effective Base
1(1)
2 (2)
3 (3)
4 (4)
5 or more (5)
None (0)
Don't know / can't remember
NET: 2 or more
Mean
Standard Deviation
Standard Error

Hospital from	
which recruited	
Private	PPU
(a)	(b)
1258	83
1258	83*
984	83
740 59%	41 <i>49</i> %
176 14%	23 28% a
28 2%	2 2%
3 *	-
	-
303 24%	17 20%
7	-
208 17%	25 30% a
0.95	1.12 a
0.70	0.76
0.022	0.083



* small base

Significance testing has been carried out within each break.



Fieldwork conducted 16th November - 16th December 2012

Table 31

Page 40 7 Feb 2013

D1 (i ALL) How many named private hospitals/private units at NHS hospitals did you discuss with (the consultant) in relation to your treatment? Select number, including any hospitals you personally already had in mind

Base: All

Unweighted Base
Weighted Base
Effective Base
1(1)
2 (2)
3 (3)
4 (4)
5 or more (5)
None (0)
Don't know / can't remember
Did not see a consultant
NET: 2 or more
Mean
Standard Deviation
Standard Error

Hospital from	
which recruited Private PPU	
(a)	(b)
-	
1288	89
1288	89*
1009	89
740 57% b	41 <i>46</i> %
176 14%	23 26% a
28 2%	2 2%
3 *	-
-	-
303 24%	17 19%
7 1%	- -
30 2%	6 7% a
208 16%	25 28% a
0.95	1.12 a
0.70	0.76
0.022	0.080



Significance testing has been carried out within each break.



Fieldwork conducted 16th November - 16th December 2012

Table 32

Page 41 7 Feb 2013

D1 (ii ALL) How many named private hospitals/private units at NHS hospitals did you discuss with (the healthcare professional) in relation to your treatment? Select number, including any hospitals you personally already had in mind

Base: All

Unweighted Base
Weighted Base
Effective Base
1 (1)
2 (2)
3 (3)
4 (4)
5 or more (5)
None (0)
Don't know / can't remember
Saw a consultant
Did not see a consultant and not referred to a hospital
NET: 2 or more
Mean
Standard Deviation
Standard Error

Hospital from which recruited Private PPU	
1288	89
1288	89*
1009	89
9 1%	-
4 *	-
-	-
:	-
-	-
9 1%	2 2%
1	-
1258 <i>98</i> % b	83 93%
7 1%	4 4% a
4 *	
0.77	0.00
0.76	0.00
0.024	0.000



* small base

Significance testing has been carried out within each break.



Fieldwork conducted 16th November - 16th December 2012

Table 33

Page 42 7 Feb 2013

D1 (iii) How many named private hospitals/private units at NHS hospitals did you discuss with (the consultant) in relation to your treatment? (IF SAW A CONSULTANT)/ How many named private hospitals/private units at NHS hospitals did you discuss with (the healthcare professional) that referred you for private healthcare in relation to your treatment? (IF DIDN'T SEE A CONSULTANT)
Select number, including any hospitals you personally already had in mind

Base: All respondents who were either referred to a hospital or who saw a consultant

Unweighted Base
Weighted Base
Effective Base
1(1)
2 (2)
3 (3)
4 (4)
5 or more (5)
None (0)
Don't know / can't remember
NET: 2 or more
Mean
Standard Deviation
Standard Error

Hospita	l from
which recruited	
Private	PPU
(a)	(b)
1280	85
1281	85*
1002	85
749 58%	41 48%
181 <i>14</i> %	23 <i>27</i> % a
28 2%	2 2%
3	-
-	-
313 24%	19 22%
7	Ξ
212 17%	25 29% a
0.95	1.09
0.70	0.77
0.022	0.083



Fieldwork conducted 16th November - 16th December 2012

Table 34

Page 43 7 Feb 2013

D1 (iii ALL) How many named private hospitals/private units at NHS hospitals did you discuss with (the consultant) in relation to your treatment? (IF SAW A CONSULTANT)/ How many named private hospitals/private units at NHS hospitals did you discuss with (the healthcare professional) that referred you for private healthcare in relation to your treatment? (IF DIDN'T SEE A CONSULTANT) Select number, including any hospitals you personally already had in mind

Base: All

Unweighted Base
Weighted Base
Effective Base
1 (1)
2 (2)
3 (3)
4 (4)
5 or more (5)
None (0)
Don't know / can't remember
Not referred to a hospital and did not see a consultant
NET: 2 or more
Mean
Standard Deviation
Standard Error

Hospital from which recruited Private PPU	
1288	89
1288	89*
1009	89
749 58% b	41 <i>4</i> 6%
181 14%	23 26% a
28 2%	2 2%
3.	
-	-
-	-
313 24%	19 21%
7 1%	-
7 1%	4 4% a
212 <i>16</i> %	25 28% a
0.95	1.09
0.70	0.77
0.022	0.081



Fieldwork conducted 16th November - 16th December 2012


Table 35

Page 44 7 Feb 2013

D2 (i) Did (the consultant) discuss any of these things with you about the hospitals you spoke about/ hospital you attended? Base: All respondents who saw a consultant

Unweighted Base
Weighted Base
Effective Base
Reputation
Clinical outcomes (e.g. lower infection rates, higher recovery rates)
Medical facilities (e.g. specialist medical
equipment)
Quality of care (e.g. care by nurses)
Better aftercare in follow-up visits
Comfort and quality of accommodation (e.g.
characteristics of overnight rooms, waiting rooms)
Waiting times for appointments
Appointment times offered
Geographic location
Cost
Whether your private medical insurance would cover
their cost (partially or fully)
Clinical expertise of consultants and other healthcare professionals working there
Feedback from their other patients

Hospital fron	 1
which recruite	ed
Private	PPU
(a)	(b)
1258	83
1258	83*
984	83
146 12%	12 14%
319 25%	18 <i>22</i> %
232 18%	28 <i>34</i> % a
239 19%	13 <i>16</i> %
104 8%	5 6%
133 11%	7 8%
284 23%	22 27% 22 27%
372 30%	22 27%
182 14%	12 14%
155 12% b	3 4%
257 20%	14 <i>17</i> %
198 <i>16</i> %	24 29% a
45 4%	1 1%



Significance testing has been carried out within each break.



Fieldwork conducted 16th November - 16th December 2012

Table 35

Page 45 7 Feb 2013

D2 (i) Did (the consultant) discuss any of these things with you about the hospitals you spoke about/ hospital you attended? Base: All respondents who saw a consultant

Weighted Base
Effective Base
Respondent had previous experience at the hospital
Where the consultant is based
Other (specify)
None of these things were discussed
Don't know/can't remember

11		
Hospital from		
which red		
Private	PPU	
(a)	(b)	
1258	83*	
984	83	
22	-	
2%	-	
9	-	
1%	-	
20	2 2%	
2%	2%	
346 27%	23 28%	
	28%	
72	4	
6%	5%	



Fieldwork conducted 16th November - 16th December 2012

Table 36

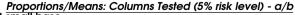
Page 46 7 Feb 2013

D2 (i ALL) Did (the consultant) discuss any of these things with you about the hospitals you spoke about/ hospital you attended?

Base: All

Unweighted Base Weighted Base Effective Base Reputation Clinical outcomes (e.g. lower infection rates, higher recovery rates) Medical facilities (e.g. specialist medical equipment) Quality of care (e.g. care by nurses) Better aftercare in follow-up visits Comfort and quality of accommodation (e.g. characteristics of overnight rooms, waiting rooms) Waiting times for appointments Appointment times offered Geographic location Cost Whether your private medical insurance would cover their cost (partially or fully) Clinical expertise of consultants and other healthcare professionals working there Feedback from their other patients

Hospital from which recruite	
Private Which recruite	PPU
(a)	(b)
•	
1288	89
1288	89*
1009	89
146 11%	12 13%
319 25%	18 <i>20</i> %
232 18%	28 <i>31</i> % a
239 19%	13 <i>15</i> %
104 8%	5 6%
133 10%	7 8%
284 22%	22 25%
372 29%	22 25%
182 <i>14</i> %	12 13%
155 12% b	3 3%
257 20%	14 16%
198 <i>15</i> %	24 27% a
45 4%	1 1%



* small base

Significance testing has been carried out within each break.



Fieldwork conducted 16th November - 16th December 2012

Table 36

Page 47 7 Feb 2013

D2 (i ALL) Did (the consultant) discuss any of these things with you about the hospitals you spoke about/ hospital you attended?

Base: All

Weighted Base
Effective Base
Respondent had previous experience at the hospital
Where the consultant is based
Other (specify)

None of these things were discussed

Don't know/can't remember

Did not see a consultant

Hospital from which recruited		
Private	PPU	
(a)	(b)	
1288	89*	
1009	89	
22 2%	-	
9	-	
20 2%	2 2%	
346 27%	23 26%	
72 6%	4 4%	
30 2%	6 7% a	



Fieldwork conducted 16th November - 16th December 2012

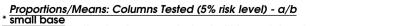
Table 37

Page 48 7 Feb 2013

D2 (ii ALL) Did (the healthcare professional) discuss any of these things with you about the hospitals you spoke about/ hospital you attended? Base: All

Unweighted Base
Weighted Base
Effective Base
Reputation
Clinical outcomes (e.g. lower infection rates, higher recovery rates)
Medical facilities (e.g. specialist medical equipment)
Quality of care (e.g. care by nurses)
Better aftercare in follow-up visits
Comfort and quality of accommodation (e.g. characteristics of overnight rooms, waiting rooms)
Waiting times for appointments
Appointment times offered
Geographic location
Cost
Whether your private medical insurance would cover their cost (partially or fully)
Clinical expertise of consultants and other healthcare professionals working there
Feedback from their other patients

Hospital from which recruited		
Private	PPU	
(a)	(b)	
1288	89	
1288	89*	
1009	89	
2 *	-	
1	-	
- -		
2 *		
1	-	
	-	
5	-	
2		
6	-	
-	-	
5	-	
3		
_	_	



Significance testing has been carried out within each break.



Fieldwork conducted 16th November - 16th December 2012

Table 37

Page 49 7 Feb 2013

D2 (ii ALL) Did (the healthcare professional) discuss any of these things with you about the hospitals you spoke about/ hospital you attended?

Base: All

Weighted Base
Effective Base
Respondent had previous experience at the hospital
Where the consultant is based
Other (specify)
None of these things were discussed
Don't know/can't remember
Saw a consultant
Did not see a consultant and not referred to a hospital

Hospital from		
which re-		
Private	PPU	
(a)	(b)	
1288	89*	
1009	89	
22 2%	-	
9 1%	-	
20 <i>2</i> %	2 2%	
14 1%	2 2%	
1.	-	
1258 <i>98</i> % b	83 93%	
7 1%	4 4% a	



Fieldwork conducted 16th November - 16th December 2012

Table 38

Page 50 7 Feb 2013

D2 (iii) Did (the consultant) discuss any of these things with you about the hospitals you spoke about/ hospital you attended? (IF SAW A CONSULTANT)/Did (the healthcare professional) discuss any of these things with you about the hospitals you spoke about/ hospital you attended (IF DIDN'T SEE A CONSULTANT)

Base: All respondents who were either referred to a hospital or who saw a consultant

Unweighted Base
Weighted Base
Effective Base
Reputation
Clinical outcomes (e.g. lower infection rates, higher recovery rates)
Medical facilities (e.g. specialist medical equipment)
Quality of care (e.g. care by nurses)
Better aftercare in follow-up visits
Comfort and quality of accommodation (e.g. characteristics of overnight rooms, waiting rooms)
Waiting times for appointments
Appointment times offered
Geographic location
Cost
Whether your private medical insurance would cover their cost (partially or fully)
Clinical expertise of consultants and other healthcare professionals working there

Hospita	l from
which re-	
Private	PPU
(a)	(b)
1280	85
1281	85*
1002	85
148 12%	12 14%
320 25%	18 21%
232 18%	28 33% a
240 19%	13 <i>15</i> %
105 8%	5 <i>6</i> %
133 10%	7 8%
289 23%	22 26%
374 29%	22 26%
188 <i>15</i> %	12 14%
155 12% b	3 4%
263 21%	14 16%
201 16%	24 28% a



Fieldwork conducted 16th November - 16th December 2012

Table 38

Page 51 7 Feb 2013

D2 (iii) Did (the consultant) discuss any of these things with you about the hospitals you spoke about/ hospital you attended? (IF SAW A CONSULTANT)/Did (the healthcare professional) discuss any of these things with you about the hospitals you spoke about/ hospital you attended (IF DIDN'T SEE A CONSULTANT)

Base: All respondents who were either referred to a hospital or who saw a consultant

Weighted Base
Effective Base
Feedback from their other patients
Respondent had previous experience at the hospital
Where the consultant is based
Other (specify)
None of these things were discussed
Don't know/can't remember

Hospital from			
	which re	cruited	
Private		PPU	
(a)		(b)	
	1281		85*
	1002		85
	45 <i>4</i> %		1 1%
	22 2%		-
	9 1%		-
	20 2%		2 2%
	360 28%		25 29%
	72 6%		4 5%



Fieldwork conducted 16th November - 16th December 2012

Table 39

Page 52 7 Feb 2013

D2 (iii ALL) Did (the consultant) discuss any of these things with you about the hospitals you spoke about/ hospital you attended? (IF SAW A CONSULTANT)/ Did (the healthcare professional) discuss any of these things with you about the hospitals you spoke about/ hospital you attended (IF DIDN'T SEE A CONSULTANT)

Base: All

Unweighted Base
Weighted Base
Effective Base
Reputation
Clinical outcomes (e.g. lower infection rates, higher recovery rates)
Medical facilities (e.g. specialist medical equipment)
Quality of care (e.g. care by nurses)
Better aftercare in follow-up visits
Comfort and quality of accommodation (e.g. characteristics of overnight rooms, waiting rooms)
Waiting times for appointments
Appointment times offered
Geographic location
Cost
Whether your private medical insurance would cover their cost (partially or fully)
Clinical expertise of consultants and other healthcare professionals working there

Hospital from		
which re-		
Private	PPU	
(a)	(b)	
1288	89	
1288	89*	
1009	89	
148	12	
11%	13%	
320	18	
25%	20%	
232 18%	28 31% a	
240	13	
19%	<i>15</i> %	
105	5	
8%	6%	
133	7	
10%	8%	
289	22	
22%	25%	
374	22	
29%	25%	
188	12	
<i>15</i> %	13%	
155 <i>12</i> % b	3 3%	
263	14	
20%	16%	
201 16%	24 27% a	



Fieldwork conducted 16th November - 16th December 2012

Table 39

Page 53 7 Feb 2013

D2 (iii ALL) Did (the consultant) discuss any of these things with you about the hospitals you spoke about/ hospital you attended? (IF SAW A CONSULTANT)/ Did (the healthcare professional) discuss any of these things with you about the hospitals you spoke about/ hospital you attended (IF DIDN'T SEE A CONSULTANT)

Base: All

Weighted Base Effective Base

Feedback from their other patients

Not referred to a hospital and did not see a consultant

Respondent had previous experience at the hospital Where the consultant is based Other (specify) None of these things were discussed Don't know/can't remember

Hospital from				
which recruited				
Private	PPU			
(a)	(b)			
1288	89*			
1009	89			
45 4%	1 1%			
22 2%	-			
9 1%	Ī.			
20 2%	2 2%			
360 28%	25 28%			
72 6%	4 4%			
7 1%	4 4% a			



Fieldwork conducted 16th November - 16th December 2012

Table 40

Page 54 7 Feb 2013

D3 (i) Did (the consultant) recommend one of these hospitals over the others?

Base: All respondents who saw a consultant and were offered a choice of hospitals

Unweighted Base		
Weighted Base		
Effective Base		
Yes		
No		
Don't know / can't remember		

Hospital from which recruited Private (a)	
	200
	208
	155
	46 22%
	153 <i>74</i> %
	9 4%



Fieldwork conducted 16th November - 16th December 2012

Table 41

Page 55 7 Feb 2013

D3 (i ALL) Did (the consultant) recommend one of these hospitals over the others?

Base: All

Unweighted Base
Weighted Base
Effective Base
Yes

No

Don't know / can't remember

Did not see a consultant

Saw a consultant and was not offered a choice of hospitals

Hospital from which recruited				
Private		PPU		
(a)		(b)		
	1288		89	
	1288		89*	
	1009		89	
	46 4%		8 <i>9</i> % a	
	153 <i>12</i> %		17 <i>19</i> % a	
	9 1%		-	
	30 2%		6 <i>7</i> % a	
	1050 <i>82</i> % b		58 <i>65</i> %	



Proportions/Means: Columns Tested (5% risk level) - a/b

Fieldwork conducted 16th November - 16th December 2012

Table 42

Page 56 7 Feb 2013

D3 (ii ALL) Did (the healthcare professional) recommend one of these hospitals over the others?

Base: All

Unweighted Base
Weighted Base
Effective Base
Yes

Don't know / can't remember

Saw a consultant

Did not see a consultant and not referred to a hospital

Referred to a hospital and did not see a consultant and was not offered a choice of hospitals

Hospital from which recruited				
Private		PPU		
(a)		(b)		
	1288		89	
	1288		89*	
	1009		89	
	-		-	
	4		-	
	-		-	
	1258 98% b		83 93%	
	7 1%		4 4% a	
	18 <i>1%</i>		2 2%	



* small base

Significance testing has been carried out within each break.



Fieldwork conducted 16th November - 16th December 2012

Table 43

Page 57 7 Feb 2013

D3 (iii) Did (the consultant) recommend one of these hospitals over the others? (IF SAW A CONSULTANT) / Did (the healthcare professional) recommend one of these hospitals over the others? (IF DIDN'T SEE A CONSULTANT)

Base: All respondents who were either referred to a hospital or who saw a consultant AND were offered a choice of hospitals

Unweighted Base		
Weighted Base		
Effective Base		
Yes		
No		
Don't know / can't remember		

204
212
159
46 22%
157 <i>74</i> %
9 4%



Fieldwork conducted 16th November - 16th December 2012

Table 44

Page 58 7 Feb 2013

D3 (iii ALL) Did (the consultant) recommend one of these hospitals over the others? (IF SAW A CONSULTANT) / Did (the healthcare professional) recommend one of these hospitals over the others? (IF DIDN'T SEE A CONSULTANT)

Base: All

Unweighted Base
Weighted Base
Effective Base
Yes

No
Don't know / can't remember
Not offered a choice of hospitals

Not referred to a hospital and did not see a consultant

Hospital from which recruited				
Private	PPU			
(a)	(b)			
1288	89			
1288	89*			
1009	89			
46 4%	8 <i>9</i> % a			
157 12%	17 19%			
9 1%	-			
1069 83% b	60 <i>67%</i>			
7	4 4% a			



Fieldwork conducted 16th November - 16th December 2012

Table 45

Page 59 7 Feb 2013

D4 (i) Were you actually treated at the private hospital/private unit in an NHS hospital recommended to you by (the consultant)?

Base: All respondents who saw a consultant and were recommended one hospital from a choice

Unweighted Base		
Weighted Base		
Effective Base		
Yes		
No		
Don't know/can't remember		

Hospital from	
which recruited	
Private	
(a)	
	41
	46**
	29
	42 91%
	4 9%
	-
	-



Fieldwork conducted 16th November - 16th December 2012

Table 46

Page 60 7 Feb 2013

D4 (i ALL) Were you actually treated at the private hospital/private unit in an NHS hospital recommended to you by (the consultant)?

Base: All

Unweighted Base
Weighted Base
Effective Base
Yes

No
Don't know/can't remember
Did not see a consultant

Saw a consultant and was not offered a choice of hospitals

Saw a consultant and was not recommended a private hospital/private unit in an NHS hospital

Hospital from which recruited				
Private		PPU		
(a)		(b)		
	1288		89	
	1288		89*	
	1009		89	
	42 3%		8 9% a	
	4		-	
	-		-	
	30 2%		6 <i>7</i> % a	
	1050 <i>82</i> % b		58 <i>65</i> %	
	162		17	



Proportions/Means: Columns Tested (5% risk level) - a/b

Fieldwork conducted 16th November - 16th December 2012

Table 48

Page 61 7 Feb 2013

D4 (ii ALL) Were you actually treated at the private hospital/private unit in an NHS hospital recommended to you by (the healthcare professional)?

Base: All

Unweighted Base
Weighted Base
Effective Base
Yes

No

Don't know/can't remember
Saw a consultant

Did not see a consultant and not referred to a hospital

Referred to a hospital and did not see a consultant and was not offered a choice of hospitals

Referred to a hospital and did not see a consultant and was not recommended a choice of hospital's Referred to a hospital and did not see a consultant and was not recommended a private hospital/private unit in an NHS hospital

Hospital from					
which recruited					
Private	PPU				
(a)	(b)				
1288	89				
1288	89*				
1009	89				
-	-				
-	-				
-	-				
-	-				
1258 98% b	83 93%				
7 1%	4 4% a				
18 1%	2 2%				
4 *	Ξ.				



Fieldwork conducted 16th November - 16th December 2012

Table 49

Page 62 7 Feb 2013

D4 (iii) Were you actually treated at the private hospital/private unit in an NHS hospital recommended to you by (the consultant?) (IF SAW A CONSULTANT)/ Were you actually treated at the private hospital/private unit in an NHS hospital recommended to you by (the healthcare professional?) (IF DIDN'T SEE A CONSULTANT)

Base: All respondents who were either referred to a hospital or who saw a consultant AND were recommended one hospital from a choice

Unweighted Base
Weighted Base
Effective Base
Yes
No
Don't know/can't remember

Hospital from	
which recruited	
Private	
(a)	
	41
	46**
	29
	42 91%
	4 9%
	-
	-



Fieldwork conducted 16th November - 16th December 2012

Table 50

Page 63 7 Feb 2013

D4 (iii ALL) Were you actually treated at the private hospital/private unit in an NHS hospital recommended to you by (the consultant)? (IF SAW A CONSULTANT)/ Were you actually treated at the private hospital/private unit in an NHS hospital recommended to you by (the healthcare professional)? (IF DIDN'T SEE A CONSULTANT)

Base: All

Unweighted Base
Weighted Base
Effective Base
Yes

No
Don't know/can't remember

Was not recommended a private hospital/private unit in an NHS hospital
Not offered a choice of hospitals

Not referred to a hospital and did not see a

Hospital from which recruited					
(a)	(b)				
1288	89				
1288	89*				
1009	89				
42 3%	8 <i>9</i> % a				
4 *	-				
-	-				
166 13%	17 19%				
1069 83% b	60 67%				
7 1%	4 4% a				



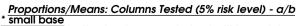
Fieldwork conducted 16th November - 16th December 2012

Table 51 D5 Once you had decided to go private, what were the most important reasons for choosing which private hospital/private unit in an NHS hospital to attend?

Page 64 7 Feb 2013

Unweighted Base
Weighted Base
Effective Base
Consultant's recommendation
Healthcare professional's recommendation
Your private medical insurer's recommendation
Your friends'/family's recommendation
It was the only place where I could see my chosen private consultant
Your previous experience at that particular private hospital/private unit in NHS hospital
Reputation
Clinical outcomes (e.g. lower infection rates, higher recovery rates)
Medical facilities (e.g. specialist medical equipment)
Quality of care (e.g. care by nurses)
Better aftercare in follow-up visits
Comfort and quality of accommodation (e.g. characteristics of overnight rooms, waiting rooms)
Waiting times for appointment

Hospital fro	
which recru Private	PPU
(a)	(b)
1288	89
1288	89*
1009	89
414 32%	36 40%
10 1%	-
133 10%	7 8%
76 <i>6</i> %	6 <i>7</i> %
278 22%	29 33% a
461 36%	24 27%
259 20%	37 <i>42</i> % a
219 17%	14 16%
179 14%	22 25% a
377 29%	27 30%
173 13%	11 <i>12</i> %
421 33%	28 31%
465 36%	28 31%



Base: All

Significance testing has been carried out within each break.



Fieldwork conducted 16th November - 16th December 2012

Table 51

Page 65 7 Feb 2013

D5 Once you had decided to go private, what were the most important reasons for choosing which private hospital/private unit in an NHS hospital to attend? Base: All

Weighted Base
Effective Base
Appointment times offered
Geographic location
Cost
Whether your private medical insurance would cover their cost (partially or fully)
Clinical expertise of consultants and other healthcare professionals working there
Feedback from other patients
Work at the hospital
Other (specify)
None of these
Don't know/can't remember
NET: Any recommendation

	Hospital	from	
	which rec		
Private		PPU	
(a)		(b)	
	1288		89*
	1009		89
	387 <i>30</i> %		25 28%
	623 48%		37 <i>42</i> %
	41 3%		2 2%
	414 <i>32</i> %		28 31%
	284 22%		33 <i>37</i> % a
	55 4%		3 <i>3</i> %
	2		-
	19 1%		5 <i>6</i> % a
	25 <i>2</i> %		1 1%
	7 1%		-
	552 43%		40 <i>45</i> %



Fieldwork conducted 16th November - 16th December 2012

Table 52

Page 66 7 Feb 2013

D6 Had the hospital you attended not been available (e.g. say it had closed down), which other hospital would you have used? Base: All

Unweighted Base
Weighted Base
Effective Base
I would have had treatment/tests at a/another private hospital
I would have had the treatment/tests at another/a private unit at an NHS hospital
I would have had treatment/tests at an NHS hospital as an NHS patient
Guided by where consultant suggested / worked / advised
Other (specify)
Don' t know

NET: Private hospital/private unit at an NHS hospital

Hospito	ıl from
which re	
Private	PPU
(a)	(b)
1288	89
1288	89*
1009	89
832 65% b	47 53%
129 10%	20 <i>22</i> % a
61 5%	6 7%
25 <i>2</i> %	-
14 1%	1 1%
228 18%	15 <i>17</i> %
961 <i>75</i> %	67 <i>75</i> %



* small base

Significance testing has been carried out within each break.



Fieldwork conducted 16th November - 16th December 2012

Table 53

Page 67 7 Feb 2013

D7 When choosing where/by whom to be treated privately, which was more important to you?

Base: All

Unweighted Base

Weighted Base

Effective Base

Only the choice of hospital was important to me

The choice of hospital was more important to me than the choice of consultant

The choice of hospital and the choice of consultant were equally important

The choice of consultant was more important to me

than the choice of hospital

Only the choice of consultant was important to me

Don't know/can't remember

NET: Choice of hospital more important

NET: Choice of consultant more important

Hospita	l from			
which recruited				
Private	PPU			
(a)	(b)			
1288	89			
1288	89*			
1009	89			
48	4			
4%	4%			
59	5			
<i>5</i> %	<i>6</i> %			
469	32			
36%	36%			
473	31			
37%	<i>35</i> %			
191	14			
<i>15</i> %	16%			
49	3			
4%	3%			
107	9			
8%	10%			
663	45			
<i>52</i> %	51%			



* small base

Significance testing has been carried out within each break.



Fieldwork conducted 16th November - 16th December 2012

Table 54

Page 68 7 Feb 2013

E1a Thinking of the travel time (one-way journey from your home)... How long did it take for you to travel from your home to see (a consultant) for your first private consultation?

Base: All respondents who saw a consultant

	Unweighted Base
	Weighted Base
	Effective Base
	15 mins or less
	16-30 mins
	31-45 mins
	46-60 mins
	61+ mins
	Don't know
	Mean
	Standard deviation
	Standard error
ı	

Hospital	from
which rec	
Private	PPU
(a)	(b)
1258	83
1258	83*
984	83
363 29%	23 28%
569 45% b	28 <i>34</i> %
186 <i>15</i> %	17 20%
70 <i>6</i> %	10 <i>12</i> % a
60 5%	4 5%
10 1%	1 1%
30.9	31.9
41.72	21.30
1.33	2.34



* small base

Significance testing has been carried out within each break.



Fieldwork conducted 16th November - 16th December 2012

Table 55

Page 69 7 Feb 2013

E1b Thinking of the travel time (one-way journey from your home)... How long did it take for you to travel from your home to the hospital?

Base: All

Unweighted Base
Weighted Base
Effective Base
15 mins or less
16-30 mins
31-45 mins
46-60 mins
61+ mins
Don't know
Mean
Standard deviation
Standard error

	Hospital from	
\ \	hich recruited	
Private	PI	PU
(a)	(1	b)
1:	288	89
1:	288	89*
10	009	89
:	349 27%	23 26%
	591 <i>46</i> % b	29 33%
	187 <i>15%</i>	18 20%
	80 6%	10 11%
	73 6%	8 9%
	7 1%	1 1%
3	31.8	34.8
41	.62	23.62
1	.31	2.50



* small base

Significance testing has been carried out within each break.



Fieldwork conducted 16th November - 16th December 2012

Table 56

Page 70 7 Feb 2013

E2a How far would you have been prepared to travel from your home to see a better private consultant Base: All respondents who saw a consultant

Unweighted Base
Weighted Base
Effective Base
15 mins or less
16-30 mins
31-45 mins
46-60 mins
61+ mins
Don't know
Mean
Standard deviation
Standard error

Hospital from	
which recruite	
Private	PPU
(a)	(b)
1258	83
1258	83*
984	83
43 3%	3 4%
159 <i>13</i> %	11 13%
111 9%	7 8%
332 26%	18 22%
163 <i>13</i> %	10 12%
451 36%	34 41%
67.3	63.0
67.20	44.25
2.14	4.86



* small base

Significance testing has been carried out within each break.



Fieldwork conducted 16th November - 16th December 2012

Table 57

Page 71 7 Feb 2013

E2b How far would you have been prepared to attend a better private hospital?

Base: All

Unweighted Base
Weighted Base
Effective Base
15 mins or less
16-30 mins
31-45 mins
46-60 mins
61+ mins
Don't know
Mean
Standard deviation
Standard error

	Hospital from		
	which recruited		
Private		PPU	
(a)		(b)	
	1288		89
	1288		89*
	1009		89
	44 3%		3 <i>3</i> %
	169 13%		14 16%
	113 <i>9</i> %		6 7%
	334 26%		19 21%
	161 <i>13%</i>		12 <i>13</i> %
	467 36%		35 <i>39</i> %
	64.0		61.4
	56.66		41.42
	1.78		4.39



* small base

Significance testing has been carried out within each break.



Fieldwork conducted 16th November - 16th December 2012

Table 58

Page 72 7 Feb 2013

E1/2a Whether would have been prepared to travel further to see consultant Base: All respondents who saw a consultant

Unweighted Base	
Weighted Base	
Effective Base	
Travel less	
Same	
NET: Would be prepared to travel further	
1-15 mins more	
16-30 mins more	
31-45 mins more	
46-60 mins more	
61+ mins more	
Don't know (DK at either E1/2a)	
Mean (same/more)	
Standard deviation	
Standard error	
Mean (less)	
Standard deviation	
Standard error	

Hospital from which recruited	
Private Which reclaired	PPU
(a)	(b)
1258	83
1258	83*
984	83
20 <i>2</i> %	1 1%
100 8%	8 10%
687 55%	40 <i>48%</i>
136 11%	10 <i>12</i> %
225 18%	12 14%
155 <i>12%</i>	5 6%
68 5%	7 8%
103 8%	6 7%
451 36%	34 41%
40.3	34.3
59.10	33.90
1.88	3.72
-18.3	-10.0
10.01	-
0.32	-

Significance testing has been carried out within each break.



 $[\]frac{\textit{Proportions/Means: Columns Tested (5\% risk level) - a/b}}{\text{* small base}}$

Fieldwork conducted 16th November - 16th December 2012

Table 59

Base: All

Page 73 7 Feb 2013

E1/2b Whether would have been prepared to travel further to hospital

Unweighted Base Weighted Base Effective Base Travel less Same NET: Would be prepared to travel further 1-15 mins more 16-30 mins more 31-45 mins more 46-60 mins more 61+ mins more Don't know (DK at either E1/2a) Mean (same/more) Standard deviation Standard error Mean (less) Standard deviation Standard error

Hospital from which recruited	
Private Which recruited	PPU
(a)	(b)
1288	89
1288	89*
1009	89
24 2%	1 1%
95 7%	13 <i>15</i> % a
702 55%	40 <i>45</i> %
154 12%	12 13%
238 18% b	9 10%
156 12%	7 8%
51 <i>4</i> %	7 8%
103 8%	5 6%
467 36%	35 <i>39</i> %
37.2	29.6
48.73	32.40
1.53	3.43
-25.8	-80.0
15.73	-
0.50	_



* small base

Significance testing has been carried out within each break.



Fieldwork conducted 16th November - 16th December 2012

Table 60

Base: All

Page 74 7 Feb 2013

E3 Which, if any, of the following would have encouraged you to travel further for your treatment

Unweighted Base
Weighted Base
Effective Base
A recommendation from your GP or private consultant
A recommendation from friends/family
A recommendation from your private medical insurer
A private hospital with better reputation
A private hospital with better clinical outcomes (e.g. lower infection rates, higher recovery rates)
A private consultant with better reputation
A private consultant with better reputation
A private consultant with better clinical expertise
If it was the only way you could see (your consultant)
Better medical facilities (e.g. specialist medical equipment)
Better quality of care (e.g. care by nurses)
Better aftercare in follow-up visits

Better comfort and quality of accommodation (e.g. characteristics of overnight rooms, waiting rooms)

Hospital from	n		
which recruited			
Private	PPU		
(a)	(b)		
1288	89		
1288	89*		
1009	89		
587	39		
46%	44%		
203	9		
16%	10%		
198	12		
<i>15</i> %	13%		
226	18		
18%	20%		
216	21		
17%	24%		
266	21		
21%	<i>24</i> %		
275	20		
21%	22%		
535	43		
<i>42</i> %	48%		
228	22		
18%	25%		
218	15		
<i>17%</i>	<i>17</i> %		
123	10		
10%	11%		
181	13		
<i>14</i> %	<i>15%</i>		

* small base

Significance testing has been carried out within each break.



Proportions/Means: Columns Tested (5% risk level) - a/b

Fieldwork conducted 16th November - 16th December 2012

Table 60

Page 75 7 Feb 2013

E3 Which, if any, of the following would have encouraged you to travel further for your treatment

Base: All

Weighted Base
Effective Base
Reduced waiting times for appointments

More convenient appointment times

More convenient geographic location

Lower fees paid to the private consultant

Lower cost of the hospital

Other

None of these

Don't know

NET: Any recommendation

NET: Lower cost of consultant/hospital

Hospit	tal from
	recruited
Private	PPU
(a)	(b)
1288	89*
1009	89
280 22%	21 <i>24</i> %
194 <i>15</i> %	7 8%
240 19%	12 13%
124 10%	3 3%
133 <i>10</i> % b	2 2%
5	-
125 <i>10</i> %	11 <i>12</i> %
43 3%	Ξ.
679 53%	45 51%
155 <i>12</i> %	4 4%
b	



* small base

Significance testing has been carried out within each break.



Fieldwork conducted 16th November - 16th December 2012

Table 61

Page 76 7 Feb 2013

E4 Which of the following better describes your experience?

Base: All respondents who discussed more than one hospital with their consultant/healthcare professional

Unweighted Base	
Weighted Base	
Effective Base	
Some of the hospitals that were suggested to me were beyond the distance I was willing to travel	
All of the hospitals that were suggested to me were fine in terms of distance and I wouldn't have been prepared to travel further	
I would have been willing to travel further than any of the hospitals that were suggested to me	
Don't know	

Hospital from which recruited Private (a)	
	204
	212
	159
	10 <i>5</i> %
	97 46%
	74 35%
	31 <i>15</i> %



Fieldwork conducted 16th November - 16th December 2012

Table 62

Page 77 7 Feb 2013

E4 (ALL) Which of the following better describes your experience?

Base: All

Unweighted Base

Weighted Base

Effective Base

Some of the hospitals that were suggested to me were beyond the distance I was willing to travel

All of the hospitals that were suggested to me were fine in terms of distance and I wouldn't have been prepared to travel further

I would have been willing to travel further than any of the hospitals that were suggested to me

Don't know

Did not discuss more than one hospital with their consultant/healthcare professional

Hospital from which recruited	1	
Private	PPU	
(a)	(b)	
1288		89
1288	8	39*
1009		89
10		-
97 8%		9 10%
74 6%		11 <i>12</i> % a
31 2%		5 6%
1076 84% b		64 72%



* small base

Significance testing has been carried out within each break.



Fieldwork conducted 16th November - 16th December 2012

Table 63

Page 78 7 Feb 2013

F1 Where did you ask for or look up information before deciding on either the private consultant or hospital to have your treatment? Base: All

Unweighted Base
Weighted Base
Effective Base
Talked to
My GP
Other medical staff at my GP practice
Other non medical staff at my GP practice
My private medical insurer
Friends/family
Staff in the private hospitals/private units in NHS hospitals I was interested in
The private consultants I was interested in (including members of their staff)
Other healthcare professional (not at GP practice) / other consultant
Looked-up
Websites of private consultants
Websites of private hospitals/private units in NHS hospitals
NHS Choices/other NHS websites

Hospital from		
which recruited		
Private	PPU	
(a)	(b)	
1288		89
1288		89*
1009		89
550 43%		32 <i>3</i> 6%
21 2%		1 1%
3		-
297 23%		17 19%
249 19%		15 <i>17</i> %
63 5%		13 <i>15</i> % a
202 16%		18 <i>20</i> %
33 <i>3</i> %		5 <i>6</i> %
317 25%		16 18%
310 24%		15 <i>17</i> %
57 4%		3 <i>3</i> %

Significance testing has been carried out within each break.



 $[\]frac{\textit{Proportions/Means: Columns Tested (5\% risk level) - a/b}}{\text{* small base}}$

Fieldwork conducted 16th November - 16th December 2012

Table 63

Page 79 7 Feb 2013

F1 Where did you ask for or look up information before deciding on either the private consultant or hospital to have your treatment?

Base: All

Weighted Base
Effective Base
Dr Foster website
Private Medical Insurer's website
Other internet websites (e.g. Google search)
Previous experience of hospital / consultant
Existing patient
Other (specify)
None
Don't know/can't remember

NET: Talked to any GP/practice staff
NET: Talked to any staff at the hospital/private consultant they were interested in
NET: Looked-up any information online

Hospital from		
which recruited		
Private	PPU	
(a)	(b)	
1288		89*
1009		89
28 2%		4 <i>4</i> %
121 9%		8 <i>9</i> %
156 12%		9 10%
44 3%		3 <i>3</i> %
1		3 <i>3</i> % a
18 1%		2 2%
167 13%		13 <i>15%</i>
12 1%		2 2%
975 <i>76</i> %		63 71%
565 44%		33 <i>37</i> %
251 <i>19</i> %		28 31% a
607 47%		33 <i>37</i> %



* small base

Significance testing has been carried out within each break.



Fieldwork conducted 16th November - 16th December 2012

Table 64

Page 80 7 Feb 2013

F2 What types of information did you look up or find out?

Base: All who asked for or looked up information before deciding on either the private consultant or hospital to have their treatment

Unweighted Base Weighted Base Effective Base Consultants reputation / Qualifications / Expertise / Specialisms / CV Patient Review / Forums / Feedback / ratings Procedure information / treatment Cost / value Post operative care / recovery / success rate / procedure outcomes Facilities at hospital / hospital information / performance Location of hospitals General information (not further specified) Recommendation from Medical Professional / Friends Appointment times / waiting times / admissions Previous experience of consultant / hospital Approved by / covered by / rated by / recommended by insurer / registered Other

Hospital which rec	
Private	PPU
(a)	(b)
1106	74
1109	74*
862	74
401 36%	25 34%
26 2%	4 5%
119	11 <i>15</i> %
23 2%	-
49 4%	5 7%
80 7%	6 <i>8</i> %
50 4%	2 3%
14	- -
32 3%	1 1%
21 2%	-
19 2%	:
36 3%	1 1%
67 6%	4 5%



* small base

Significance testing has been carried out within each break.



Fieldwork conducted 16th November - 16th December 2012

F2 What types of information did you look up or find out?

Table 64

Page 81 7 Feb 2013

Base: All who asked for or looked up information before deciding on either the private consultant or hospital to have their treatment

Weighted Base		
Effective Base		
Nothing / None		
Don't know		
DOLLKIOW		

Hospita		
which re-	cruited	
Private	PPU	
(a)	(b)	
1109		74*
862		74
355 <i>32</i> %		30 41%
75 7%		5 <i>7</i> %



Fieldwork conducted 16th November - 16th December 2012

Table 65

Page 82 7 Feb 2013

F2 (ALL) What types of information did you look up or find out?

Base: All

Unweighted Base

Weighted Base

Effective Base

Consultants reputation / Qualifications / Expertise / Specialisms / CV

Patient Review / Forums / Feedback / ratings

Procedure information / treatment

Cost / value

Post operative care / recovery / success rate / procedure outcomes

Facilities at hospital / hospital information / performance

Location of hospitals

General information (not further specified)

Recommendation from Medical Professional / Friends

Appointment times / waiting times / admissions

Previous experience of consultant / hospital

Approved by / covered by / rated by / recommended by insurer / registered

Other

Hospital from	
which recruited	
Private	PPU
(a)	(b)
1288	89
1288	89*
1009	89
401 31%	25 28%
26 2%	4 4%
119	11 <i>12</i> %
23 2%	
49 4%	5 6%
80 6%	6 7%
50 4%	2 2%
14	
32 2%	1 1%
21 2%	-
19 1%	-
36 3%	1 1%
67 5%	5 6%



* small base

Significance testing has been carried out within each break.



Fieldwork conducted 16th November - 16th December 2012

Table 65

Page 83 7 Feb 2013

F2 (ALL) What types of information did you look up or find out?


Base: All

Weighted Base Effective Base Nothing / None

Don't know

Did not ask for or look up information

Hospital from which recruited		
Private	PPU	
(a)	(b)	
1288	89*	
1009	89	
360 28%	31 <i>35</i> %	
75 6%	5 6%	
179 14%	15 <i>17</i> %	



Significance testing has been carried out within each break.



Fieldwork conducted 16th November - 16th December 2012


Table 66

Page 84 7 Feb 2013

F3 What types of information about private consultants or hospitals would you like to have had, but was not provided to you or you didn't manage to find? Base: All

Unweighted Base
Weighted Base
Effective Base
Consultants reputation / Qualifications / Expertise / Specialisms / CV
Patient Review / Forums / Feedback / ratings
Procedure information / treatment
Cost / value
Post operative care / recovery / success rate / procedure outcomes
Facilities at hospital / hospital information / performance
Found all I needed / all provided
Happy with / relied on recommendation from GP
Comparative information / checking information on consultants / track records / rating / stats / ranking
Other
Nothing / none
Don't know

Hospital from	
which recruited Private	PPU
(a)	(b)
1288	89
1288	89*
1009	89
30 2%	3 3%
13 7%	3 3%
4 *	1 1%
28 2%	1 1%
28 2%	4 4%
13 7%	3 <i>3</i> % a
29 2%	3 3%
7 1%	-
48 4%	3 3%
45 4%	7 8% a
883 69% b	52 58%
190 <i>15</i> %	15 17%



Significance testing has been carried out within each break.



Fieldwork conducted 16th November - 16th December 2012

Table 67

Page 85 7 Feb 2013

G1 Which one of the following types of private medical insurance were you covered by for your treatment?/ Though you paid/will pay entirely yourself for your treatment, did you have private medical insurance at that time? If yes, please specify which type you had.

Base: All

Unweighted Base

Weighted Base

Effective Base

No " did not have private medical insurance

Private policy - fully paid for by myself or by another member of my household

Corporate policy - partly or fully paid for by my employer or by the employer of another member of my household

Other (specify)

Don't know

NET: Had PMI

Hospital from which recruited		
Private	PPU	
(a)	(b)	
1288	89	
1288	89*	
1009	89	
221 17% b	5 <i>6</i> %	
383 30%	34 38%	
663 51%	48 <i>54</i> %	
18 <i>1%</i>	2 2%	
4 *	:	
1063 83%	84 94% a	



* small base

Significance testing has been carried out within each break.



Fieldwork conducted 16th November - 16th December 2012

Table 68

Page 86 7 Feb 2013

G1 (i) Which one of the following types of private medical insurance were you covered by for your treatment?

Base: All respondents paying fully/partially via PMI

Unweighted Base
Weighted Base
Effective Base
Private policy - fully paid for by myself or by another member of my household
Corporate policy - partly or fully paid for by my employer or by the employer of another member of my household
Other (specify)
Don't know

NET: Had PMI

Hospital from which recruited		
Private	PPU	
(a)	(b)	
1163		84
1047		84*
995		84
371 35%		34 40%
661 63%		48 57%
11 1%		2 <i>2</i> %
4		-
1043 100%		84 100%



Fieldwork conducted 16th November - 16th December 2012

Table 69

NET: Had PMI

Page 87 7 Feb 2013

G1 (ii) Though you paid/will pay entirely yourself for your treatment, did you have private medical insurance at that time? If yes, please specify which type you had.

Base: All respondents paying entirely themselves

Unweighted Base
Weighted Base
Effective Base
No " did not have private medical insurance
Private policy - fully paid for by myself or by another member of my household Corporate policy - partly or fully paid for by my employer or by the employer of another member of my household
Other (specify)
Don't know

Hospital from which recruited Private (a)	
	125
	241
	107
	221 92%
	11 <i>5</i> %
	2 1%
	7 3%
	-
	20 8%



Fieldwork conducted 16th November - 16th December 2012

Table 70

Page 88 7 Feb 2013

G2 (i) Which insurer provided your private medical insurance at the time? Base: All respondents with PMI

Unweighted Base
Weighted Base
Effective Base
AXA PPP Healthcare
Aviva
BUPA
PRU Health
Simply Health
WPA
CIGNA
CS Health Care
Beneden Health Care
Exeter Family Friendly
Other (specify)
Don't know

Hospital from	
which recruited	
Private	PPU
(a)	(b)
1168	84
1063	84*
988	84
253 24%	19 23%
144 14%	14 <i>17</i> %
405 38%	33 <i>39</i> %
65 6%	4 5%
66 6%	5 6%
28 3%	2 2%
38 4%	2 2%
8 1%	2 2%
7 1%	- -
7 1%	
33 3%	- - 3 4%
9	-



* small base

Significance testing has been carried out within each break.



Fieldwork conducted 16th November - 16th December 2012

Table 71

Page 89 7 Feb 2013

G2 (ii) Which insurer provided your private medical insurance at the time? Base: All respondents with PMI paying fully/partially via PMI

Unweighted Base
Weighted Base
Effective Base
AXA PPP Healthcare
Aviva
BUPA
PRU Health
Simply Health
WPA
CIGNA
CS Health Care
Beneden Health Care
Exeter Family Friendly
Other (specify)
Don't know

Hospital from		
which recruited		
Private	PPU	
(a)	(b)	
1158	84	
1043	84*	
990	84	
248 24%	19 23	3%
144 14%	14 17	7%
405 39%	33 39	7%
62 6%	4 5	5%
61 6%	5	5%
28 3%	2	2%
38 4%		2%
8 1%	2	2%
6	-	
7 1%	-	
30 3%	3	1%
6	-	



* small base

Significance testing has been carried out within each break.



Fieldwork conducted 16th November - 16th December 2012

Table 72

Page 90 7 Feb 2013

G2 (ALL) Which insurer provided your private medical insurance at the time?

Base: All

Unweighted Base
Weighted Base
Effective Base
AXA PPP Healthcare
Aviva
BUPA
PRU Health
Simply Health
WPA
CIGNA
CS Health Care
Beneden Health Care
Exeter Family Friendly
Other (specify)
Don't know

Hospital fr	
which recru	
Private	PPU
(a)	(b)
1288	89
1288	89*
1009	89
253	19
20%	21%
144	14
11%	16%
405	33
31%	<i>37</i> %
65	4
<i>5</i> %	4%
66	5
<i>5</i> %	6%
28	2
<i>2</i> %	2%
38	2
<i>3</i> %	2%
8	2
1%	2%
7	-
1%	-
7	-
1%	-
33	3
3%	3%
9	-



* small base

Significance testing has been carried out within each break.



Fieldwork conducted 16th November - 16th December 2012

Table 72


Page 91 7 Feb 2013

G2 (ALL) Which insurer provided your private medical insurance at the time?

Base: All

Weighted Base Effective Base Did not have PMI

Hospital from which recruited		
Private	PPU	
(a)	(b)	
1288	89*	
1009	89	
225 17% b	5 6%	



Significance testing has been carried out within each break.



Fieldwork conducted 16th November - 16th December 2012

Table 73

Page 92 7 Feb 2013

G3 You said that you paid/will pay for part of your treatment yourself. Why did you pay for part of it? Base: All respondents paying partially via PMI

Unweighted Base
Weighted Base
Effective Base
My insurance includes an excess (fixed amount payable)
My insurance includes a coinsurance (percentage of cost payable)
My insurance did not fully cover the tests or treatment I needed
I chose a private consultant that was not fully covered by my insurance
I chose a private hospital that was not fully covered by my insurance
The treatment/tests I had were covered by my insurance, but my claim was only partially approved by my insurer
I had reached the financial limit of my policy
Other (specify)
Don't know - I was not given this information

Don't know/can't remember

Hospital from	
which recruited	
Private	
(a)	
	426
	374
	364
	273 <i>73</i> %
	28 7%
	81 <i>22</i> %
	47 12%
	1
	14 4%
	15 4%
	6 1%
	2
	-



Fieldwork conducted 16th November - 16th December 2012

Table 74

Page 93 7 Feb 2013

G3 You said that you paid/will pay for part of your treatment yourself. Why did you pay for part of it? Base: All respondents with PMI

Unweighted Base

Weighted Base

Effective Base

My insurance includes an excess (fixed amount payable)

My insurance includes a coinsurance (percentage of cost payable)

My insurance did not fully cover the tests or treatment I needed

I chose a private consultant that was not fully

I chose a private hospital that was not fully covered by my insurance

The treatment/tests I had were covered by my insurance, but my claim was only partially approved by my insurer

I had reached the financial limit of my policy

Other (specify)

Don't know - I was not given this information

Don't know/can't remember

Fully paid for by PMI

Paid entirely themselves

Hospital from		
which recruited		
Private	PPU	
(a)	(b)	
1168	84	
1063	84*	
988	84	
988 272 26% b	12 <i>14</i> 5	%
28 3%	4 59	%
80 8%	4 59	%
47 4%	4 59	%
!	-	
14 7%	-	
15 <i>1</i> %	-	
6 1%	-	
2	-	
	Ξ.	
670 63%	65 779 a	%
20 2%		



* small base

Significance testing has been carried out within each break.



Fieldwork conducted 16th November - 16th December 2012

Table 75

Base: All

Page 94 7 Feb 2013

G3 (ALL) You said that you paid/will pay for part of your treatment yourself. Why did you pay for part of it?

Unweighted Base

Weighted Base

Effective Base

My insurance includes an excess (fixed amount navable)

My insurance includes a coinsurance (percentage of cost payable)

My insurance did not fully cover the tests or treatment I needed

I chose a private consultant that was not fully covered by my insurance

I chose a private hospital that was not fully covered by my insurance

The treatment/tests I had were covered by my insurance, but my claim was only partially approved by my insurer

I had reached the financial limit of my policy

Other (specify)

Don't know - I was not given this information

Don't know/can't remember

Fully paid for by PMI

Paid entirely themselves

Hospital from		
which recruited		
Private	PPU	
(a)	(b)	
1288		89
1288		89*
1009		89
273 21%		12 <i>13</i> %
28 2%		4 4%
81 <i>6</i> %		4 <i>4</i> %
47 4%		4 4%
1		-
14 1%		- -
15 1%		-
6		-
2		-
-		-
673 52%		65 <i>73</i> % a
241 19% b		5 6%



* small base

Significance testing has been carried out within each break.



Fieldwork conducted 16th November - 16th December 2012

Table 76

Page 95 7 Feb 2013

G4 (ALL) You said that you paid/will pay for all of your treatment yourself. Which of these were reasons for you having to pay for all of it?

Base: All

Unweighted Base Weighted Base Effective Base

I chose a private consultant that was not covered by my insurance

I chose a private hospital that was not covered by my insurance

The treatment/tests I had were not covered by my insurance

The treatment/tests I had were covered by my insurance, but my claim was not approved by my insurer

I decided not to claim, in spite of being partly or fully covered by my insurance

I had reached the financial limit of my policy

Other (specify)

Don't know/can't remember

Did not have PMI / did not pay entirely themselves despite having PMI

Hospital from	 m
which recruited	
Private	PPU
(a)	(b)
1288	89
1288	89*
1009	89
3.	-
3.	
9 1%	- -
4 *	
<u>:</u>	:
-	
5	:
1	- -
1268 <i>9</i> 8%	89 100%



Fieldwork conducted 16th November - 16th December 2012

Table 77

Page 96 7 Feb 2013

G5 (i) You said you chose a private consultant whose fees were not fully covered by your insurance. Were you aware or made aware of any monetary restrictions in your policy regarding the consultant fees?

Base: All respondents paying partially via PMI because they chose a consultant that was not fully covered

Unweighted Base
Weighted Base
Effective Base
Yes - I was made aware when I took out the policy
Yes - I was made aware before I was referred to my private consultant/hospital
Yes - I was made aware before the treatment/tests were done
No - I was not aware until after the treatment/ costs had been incurred
Don't know/can't remember

NET: Yes - made aware before treatment/tests

Hospital from which recruited Private (a)	
	54
	47*
	47
	6 14%
	14 30%
	35 <i>75%</i>
	2 5%
	1 <i>3</i> %
	43 <i>92</i> %



Fieldwork conducted 16th November - 16th December 2012

Table 78

Page 97 7 Feb 2013

G5 (ALL) You said you chose a private consultant whose fees were not fully covered by your insurance. Were you aware or made aware of any monetary restrictions in your policy regarding the consultant fees?

Base: All

Unweighted Base

Weighted Base

Effective Base

Yes - I was made aware when I took out the policy

Yes - I was made aware before I was referred to my private consultant/hospital

Yes - I was made aware before the treatment/tests were done

No - I was not aware until after the treatment/ costs had been incurred

Don't know/can't remember

All who did not choose a consultant/consultant who was not fully covered

NET: Yes - made aware before treatment/tests

Hospital from	
which recruited	
Private	PPU
(a)	(b)
1288	89
1288	89*
1009	89
6	1 1%
17 1%	
38 3%	3 3%
2	1 1%
1	
1239 96%	85 96%
46 4%	3 <i>3</i> %



Proportions/Means: Columns Tested (5% risk level) - a/b

Fieldwork conducted 16th November - 16th December 2012

G6 Who made you aware of any monetary restrictions in your policy regarding the consultant fees?

Page 98 7 Feb 2013

Base: All respondents with PMI who chose a consultant that was not fully covered and were made aware of this before their treatment/tests

Unweighted Base
Weighted Base
Effective Base
My private medical insurer
GP
Consultant who carried out the treatment/procedure (including members of their staff)
I checked my policy documents myself
Other (specify)
Don't know/can't remember

Table 79

Hospital from	
which recruited	
Private	
(a)	
	52
	46*
	43
	41 <i>89</i> %
	-
	16 <i>34</i> %
	4 9%
	_
	-
	-



Fieldwork conducted 16th November - 16th December 2012

Table 80

Page 99 7 Feb 2013

G6 (ALL) Who made you aware of any monetary restrictions in your policy regarding the consultant fees?

Base: All

Unweighted Base

Weighted Base

Effective Base

My private medical insurer

GΡ

Consultant who carried out the treatment/procedure

(including members of their staff)

I checked my policy documents myself

Other (specify)

Don't know/can't remember

All who did not have PMI or had no restrictions on their PMI regarding the consultant fees

Hospital	l from
Hospital from which recruited	
Private	PPU
(a)	(b)
1288	89
1288	89*
1009	89
41 3%	3 3%
16 1%	1 1%
4 *	
	- -
	- -
1242 96%	86 97%



* small base

Significance testing has been carried out within each break.



Fieldwork conducted 16th November - 16th December 2012

Table 81

Page 100 7 Feb 2013

G7 (i) Were there any private consultants that you wanted to see but couldn't because their fees were not fully covered by your policy? Base: All respondents with PMI paying fully/partially via PMI

Unweighted Base Weighted Base Effective Base Yes No

Don't know/can't remember

Hospital from which recruited		
Private	PPU	
(a)	(b)	
1158	84	
1043	84*	
990	84	
28 3%	2 2%	
962 92%	79 94%	
53 <i>5</i> %	3 4%	





* small base

Significance testing has been carried out within each break.



Fieldwork conducted 16th November - 16th December 2012

Table 82

Page 101 7 Feb 2013

G7 (iii) Were there any private consultants that you wanted to see but couldn't because their fees were not fully covered by your policy?

Base: All respondents with PMI

Unweighted Base
Weighted Base
Effective Base
Yes
No
Don't know/can't remember

Hospita	l from		
which recruited			
Private	PPU		
(a)	(b)		
1168	84		
1063	84*		
988	84		
28 3%	2 2%		
982 <i>92</i> %	79 <i>94</i> %		
53 5%	3 4%		



Fieldwork conducted 16th November - 16th December 2012

Table 83

Page 102 7 Feb 2013

G7 (ALL) Were there any private consultants that you wanted to see but couldn't because their fees were not fully covered by your policy?

Base: All

Unweighted Base
Weighted Base
Effective Base
Yes

Don't know/can't remember

Did not have PMI

Hospital from which recruited		
Private	PPU	
(a)	(b)	
1288		89
1288		89*
1009		89
28 2%		2 2%
982 76%		79 89% a
53 4%		3 3%
225 17% b		5 6%



Fieldwork conducted 16th November - 16th December 2012

Table 84

Page 103 7 Feb 2013

G8 You said that you paid/will pay for some/all of your treatment yourself. Did you get a quote for it before it was carried out? Base: All respondents paying partially via PMI or paying entirely themselves

Unweighted Base
Weighted Base
Effective Base
Yes - I got more than one quote (from different consultants/hospitals)
Yes-I got only one quote
No - I only found out about the cost of treatment after the treatment/tests had happened
Don't know/can't remember

NET: Yes - got a quote

Hospital from	
which recruited	
Private	
(a)	
	551
	615
	408
	37 6%
	301 <i>49</i> %
	237 38%
	41 <i>7</i> %
	338 <i>5</i> 5%



Fieldwork conducted 16th November - 16th December 2012

Table 85

NET: Yes - got a quote

Page 104 7 Feb 2013

G8 You said that you paid/will pay for some/all of your treatment yourself. Did you get a quote for it before it was carried out? Base: All respondents paying partially via PMI

Unweighted Base
Weighted Base
Effective Base
Yes - I got more than one quote (from different consultants/hospitals)
Yes - I got only one quote
No - I only found out about the cost of treatment after the treatment/tests had happened
Don't know/can't remember

Hospital from which recruited Private (a)	
	426
	374
	364
	2 1%
	108 <i>29</i> %
	225 60%
	39 10%
	110 <i>29</i> %



Fieldwork conducted 16th November - 16th December 2012

Table 86

NET: Yes - got a quote

Page 105 7 Feb 2013

G8 You said that you paid/will pay for some/all of your treatment yourself. Did you get a quote for it before it was carried out? Base: All respondents paying entirely themselves

Unweighted Base
Weighted Base
Effective Base
Yes - I got more than one quote (from different consultants/hospitals)
Yes-I got only one quote
No - I only found out about the cost of treatment after the treatment/tests had happened
Don't know/can't remember

Hospital from	
which recruited	
Private	
(a)	
	125
	241
	107
	34 14%
	193 <i>80</i> %
	12 <i>5</i> %
	2 1%
	228 <i>9</i> 5%



Fieldwork conducted 16th November - 16th December 2012

Table 87

Page 106 7 Feb 2013

G8 (ALL) You said that you paid/will pay for some/all of your treatment yourself. Did you get a quote for it before it was carried out?

Base: All

Unweighted Base Weighted Base

Effective Base

Yes - I got more than one quote (from different consultants/hospitals)

Yes - I got only one quote

No - I only found out about the cost of treatment after the treatment/tests had happened

Don't know/can't remember

Paid fully via PMI

NET: Yes - got a quote

Hospito	al from		
which recruited			
Private	PPU		
(a)	(b)		
1288	89		
1288	89*		
1009	89		
37 3%	-		
301 23% b	9 10%		
237 18%	15 <i>17%</i>		
41 3%	-		
673 <i>52%</i>	65 73% a		
338 <i>26</i> % b	9 10%		



Fieldwork conducted 16th November - 16th December 2012

Table 88

Page 107 7 Feb 2013

G9 How much did/will you pay yourself for your treatment in total, excluding what was paid by your insurance but including any excess or coinsurance you had to pay? Please also include VAT (if payable).

Base: All respondents paying partially via PMI or paying entirely themselves

Unweighted Base	
Weighted Base	
Effective Base	
GBP 100 or less	
GBP 101-GBP 250	
GBP 251-GBP 1000	
GBP 1001-GBP 5000	
Over GBP 5000	
Don't know	
Mean	
Standard deviation	
Standard error	

Hospital from	
which recruited	
Private	
	551
	615
	408
	104 <i>17</i> %
	98 16%
	91 <i>15</i> %
	135 22%
	92 15%
	96 16%
:	2511.5
3	735.85
	184.91



Fieldwork conducted 16th November - 16th December 2012

Table 89

Page 108 7 Feb 2013

G9 How much did/will you pay yourself for your treatment in total, excluding what was paid by your insurance but including any excess or coinsurance you had to pay? Please also include VAT (if payable).

Base: All respondents paying partially via PMI

Unweighted Base		
Weighted Base		
Effective Base		
GBP 100 or less		
GBP 101-GBP 250		
GBP 251-GBP 1000		
GBP 1001-GBP 5000		
Over GBP 5000		
Don't know		
Mean		
Standard deviation		
Standard error		

Hospital from	
which recruited	
Private	
	426
	374
	364
	104 28%
	98 26%
	86 23%
	15 <i>4</i> %
	-
	72 19%
	326.5
	484.51
	25.40



Fieldwork conducted 16th November - 16th December 2012

Table 90

Page 109 7 Feb 2013

G9 How much did/will you pay yourself for your treatment in total, excluding what was paid by your insurance but including any excess or coinsurance you had to pay? Please also include VAT (if payable).

Base: All respondents paying entirely themselves

Unweighted Base	
Weighted Base	
Effective Base	
GBP 100 or less	
GBP 101-GBP 250	
GBP 251-GBP 1000	
GBP 1001-GBP 5000	
Over GBP 5000	
Don't know	
Mean	
Standard deviation	
Standard error	

Hospital from which recruited Private	
	125
	241
	107
	-
	-
	5 2%
	120 <i>50</i> %
	92 38%
	24 10%
	5556.6
	4143.53
	400.56



Fieldwork conducted 16th November - 16th December 2012

Table 91

Page 110 7 Feb 2013

G9 (ALL) How much did/will you pay yourself for your treatment in total, excluding what was paid by your insurance but including any excess or coinsurance you had to pay? Please also include VAT (if payable).

Base: All

Unweighted Base		
Weighted Base		
Effective Base		
GBP 100 or less		
GBP 101-GBP 250		
GBP 251-GBP 1000		
GBP 1001-GBP 5000		
Over GBP 5000		
Don't know		
Paid fully via PMI		
•		
Mean		
Standard deviation		
Standard error		

Hospital from			
which recruited			
Private	PPU		
(a)	(b)		
1288	89		
1288	89*		
1009	89		
104 <i>8</i> %	5 6%		
98 <i>8</i> %	5 6%		
91 <i>7</i> %	7 <i>8</i> %		
135 <i>10</i> %	5 6%		
92 7% b	Ī		
96 7%	2 2%		
673 52%	65 <i>73</i> % a		
2511.5	608.0		
3735.85	652.60		
117.63	69.18		



Significance testing has been carried out within each break.



Fieldwork conducted 16th November - 16th December 2012

Table 92

Page 111 7 Feb 2013

H1 When you said that none of the choices offered was acceptable to you, which of these would you have been more likely to do? Base: All respondents selecting a 'None' option during the conjoint exercise

Unweighted Base
Weighted Base
Effective Base
Look at options to have the tests/treatment on the NHS
Look for other options in private hospitals
Look for other options in private units/private wings in NHS hospitals
Not have the tests/treatment at all
Don't know

NET: Private hospital/private unit in NHS hospital

Hospital from which recruited		
Private	PPU	
(a)	(b)	
964		66
944		66*
763		66
248 26%		19 <i>2</i> 9%
616 65%		36 <i>55</i> %
347 37%		39 <i>59</i> % a
10 1%		-
115 <i>12</i> %		5 8%
725 77%		54 82%



Fieldwork conducted 16th November - 16th December 2012

Table 93

Page 112 7 Feb 2013

H1 (ALL) When you said that none of the choices offered was acceptable to you, which of these would you have been more likely to do? Base: All

Unweighted Base Weighted Base Effective Base Look at options to have the tests/treatment on the $\operatorname{N\!HS}$ Look for other options in private hospitals Look for other options in private units/private wings in NHS hospitals Not have the tests/treatment at all Don't know Did not select 'none' option during conjoint

NET: Private hospital/private unit in NHS hospital

Hospital from which recruited			
Private		PPU	
(a)		(b)	
	1288		89
	1288		89*
	1009		89
	248 19%		19 21%
	616 <i>48</i> %		36 <i>40</i> %
	347 <i>27</i> %		39 <i>44</i> % a
	10 1%		-
	115 <i>9</i> %		5 6%
	344 27%		23 <i>2</i> 6%
	725 <i>5</i> 6%		54 61%



* small base

Significance testing has been carried out within each break.



Fieldwork conducted 16th November - 16th December 2012

Table 94

Page 113 7 Feb 2013

11How much was/is the condition for which you had your treatment affecting your ability to lead a full life? Base: All

Unweighted Base
Weighted Base
Effective Base
Not affected at all 1
2
3
4
Affected a great deal 5
Don't know
Prefer not to say

NET: Affected

Hospital from which recruited				
(a)		(b)		
	1288		89	
	1288		89*	
	1009		89	
	124 10%		9 10%	
	247 19%		13 <i>15</i> %	
	254 20%		22 25%	
	270 21%		15 <i>17</i> %	
	373 29%		29 33%	
	11 1%		-	
	9		1 1%	
	643 50%		44 49%	
	370 29%		22 25%	



* small base

Significance testing has been carried out within each break.



Fieldwork conducted 16th November - 16th December 2012

Table 95

Page 114 7 Feb 2013

I2 How would you describe the severity of the health problem for which you were at the hospital?

Base: All

Unweighted Base
Weighted Base
Effective Base
Not severe at all 1
2
3
4
Very severe 5
Don't know
Prefer not to answer
NET: Severe

Hospital from	1		
which recruited			
Private	PPU		
(a)	(b)		
1288	89		
1288	89*		
1009	89		
203 16%	8 9%		
301 23%	13 <i>15%</i>		
366 28%	17 19%		
248 19%	27 30% a		
142 11%	23 26% a		
22 2%	1 1%		
6	-		
390 <i>30</i> %	50 56% a		
505 39% b	21 24%		



* small base

Significance testing has been carried out within each break.



Fieldwork conducted 16th November - 16th December 2012

Table 96

Page 115 7 Feb 2013

13 Working status

Base: All

Unweighted Base
Weighted Base
Effective Base
Employed full time (30+ hours per week)
Employed part-time (less than 30 hours per week)
Self-employed full time (30+ hours per week)
Self-employed part-time (less than 30 hours per week)
In full time higher education
Retired
Not able to work
Unemployed and seeking work
Not working for other reason

Hospital from			
which recruited			
Private		PPU	
(a)		(b)	
	1288		89
	1288		89*
	1009		89
	569 44%		39 44%
	115 9%		9 10%
	96 7%		3 <i>3</i> %
	59 5%		4 4%
	2		-
	365 28%		24 27%
	16 1%		6 <i>7%</i> a
	13 <i>1</i> %		2 2%
	53 <i>4</i> %		2 2%
	839 65%		55 <i>62</i> %
	449 35%		34 <i>38%</i>



* small base

NET: Not working (including retired)

Significance testing has been carried out within each break.



Fieldwork conducted 16th November - 16th December 2012

Table 97

Page 116 7 Feb 2013


14 Social grade

Base: All

Unable to classify

Unweighted Base Weighted Base Effective Base В C1 C2 D

Hospital from				
	which recruited			
Private		PPU		
(a)		(b)		
	1288		89	
	1288		89*	
	1009		89	
	271 21%		21 <i>24</i> %	
	509 <i>40</i> %		29 33%	
	302 23%		24 27%	
	84 <i>7</i> %		6 7%	
	18 <i>1%</i>		-	
	7 1%		3 3% a	
	97		6	



Significance testing has been carried out within each break.

